

# **PRODUCT RANGE** CATALOGUE





# **ECO FRIENDLY**

**Power & Site Lighting** products available









Power Generation // Solar Hybrid Technology // Power Accessories // Fluid Storage // Site Lighting // Engine Driven Welders //

Serving the Hire Industry and the Hire Industry only



















# **About MHM**

MHM are a UK national & worldwide resale and rehire specialist of new and quality used generators, solar hybrid technology, fluid storage, lighting towers, engine driven welders & product related accessories.

## MHM is 10 years young!













#### Inspired in Britain - Crafted in Italy

MHM Plant was incorporated in early 2010 and has grown in a leading supplier of power generation, solar-hybrid-generators, fluid storage, lighting towers, engine driven welders and product related accessories to the UK and Irish rental markets for both purchase new, quality used or re-hire.

All MHM products are manufactured in a purposely built facility based near Milan Italy. The 540,000 sq. ft. /50,170m² factory has individually designed production lines that produce the MHM range of equipment swiftly and efficiently, without compromising on quality or safety.

The MHM team comprises of a line-up of highly experienced people led by managing director, Mat Llewellyn.

Rob Pullen, MHM's operations director has a seat on the tools, plant and equipment board of the Hire Association Europe – the leading trade industry association representing the UK and Ireland tool and equipment hire industry.

#### **Investments**

In the past twelve months MHM has invested over £12m in new equipment for their re-hire fleet.

This included a new range of fuel, water and fluid storage alongside the latest distribution systems. MHM is set to launch a new site lighting tower range that has been designed and manufactured exclusively for MHM.

#### MHM and Sustainable Innovation

In keeping with modern day requirements, MHM place particular emphasis environmental considerations as they develop their product range. Examples for this progression includes the increasing use of hybrid technology, LED lighting, solar power, clean fuel storage and emission efficient diesel engines.

MHM's 'green' credentials are further reinforced by the recently secured exclusive multi-million pound partnership with MIPV, a South Wales-based manufacturer of thin-film solar panels.

MHM has also entered into a strategic alliance with a specialist Lithium battery manufacturer in the Czech Republic. Lithium batteries have greater a charge efficiency when compared to traditional lead acid batteries. MHM has advanced plans to eventually remove all lead acid batteries from their re-hire fleet.

# Accreditations and Supporting the Local Community

MHM has been awarded the prestigious SafeHire certification quality mark, which is governed by Hire Association Europe (HAE) for the UK and Ireland hire and rental industry.

MHM have commissioned one of their super silent 20kVA diesel generators to be livered in the colours of the Cardiff based charity - Noah's Ark Children's Hospital Charity. The generator has been added to MHM's rehire fleet and for every hire of this generator 100% of the profits will be donated to the Noah's Ark Charity. MHM anticipate that as much as £5,000 could be raised annually.

#### **Aberavon RFC**

Supporting the 'Wizards of the West' means more to MHM than just a simple commercial arrangement.

With many of the MHM head office staff born and raised in the local area, supporting Aberavon RFC became second nature.



# Contents

Hybrid Technology Solar Hybrid Generators MUNA SE AR HYBRID-GEN **Battery Packs** BATPACK 7 Solar Panels (Coming Soon) 8 MI GEN Generators Ready to Rent Petrol & Diesel Generators // Range 1.25-160kVA 8 Event Ready Diesel Generators // Range 6-20kVA 16 Welfare Cabin Ready Diesel Generators // Range 4-33kVA 17 Fusion (Tin 12) Petrol & Diesel Generators // Range 3-7.5kVA 22 Railtrack Approved (RT) Trackside Petrol & Diesel Generators // Range 3-6.5kVA 24 Generator Accessories Site Distribution Boxes Site Transformers 28 Flv Leads 29 Load Banks/Testers Fluid Storage MUM FLUID STORAGE Fuel Bowsers/Tanks 31 Pumps & Accessories 32 Lighting Towers MIM LIGHTOWER Ready to Rent Mobile Lighting Towers 33 Welders MUM GENWELD Ready to Rent Petrol & Diesel Welder Generators // Range 175-225A 40 MHM Used Equipment We don't sell used equipment... we sell quality used equipment 42 Welfare Accommodation Mobile & Static Anti-Vandal Welfare Accommodation Units 44 Service Training, Support & Customer Care 45 MHM Custom & Bespoke Build Service 46



Your MHM Contacts

47

Combined experience of over

MHM is a supplier that is solely dedicated to supplying the Hire Industry and the Hire Industry only with quality and innovative products, such as:

Power Generation // Solar Hybrid Technology // Power Accessories // Fluid Storage // Site Lighting // Engine Driven Welders //

#### Sole UK Supplier

MHM is the sole UK & Ireland distributor for Tekno Proget generators, lighting towers, welders and product related accessories and have been since 1978. All product is manufactured in custom-built facilities based near Milan, Italy.



#### Commitment

Over the years MHM has always shown commitment to providing the highest quality generators, solar hybrid technology, fluid storage, lighting towers, engine driven welders and product related accessories and have built a well-earned reputation for the supply of quality equipment. MHM prides itself in the reliability of its products, a dedication to meeting customer specifications and a first-class after sales back-up service. All MHM products are tried and tested in our own UK National Rehire fleet.

# Spares, Repairs & Training

A full range of spare parts is stocked with workshop and field service engineers available for repairs and maintenance. MHM has invested in state-of-the-art facilities which provide training programmes that are tailored to suit the specific needs of individual MHM clients.

#### Used machines for Sale

- Available from MHM all models and ages. Check out stock live online at www.mhmplant.com
- 2. All machines are fully serviced and tested. (Test certificate supplied with machine.)

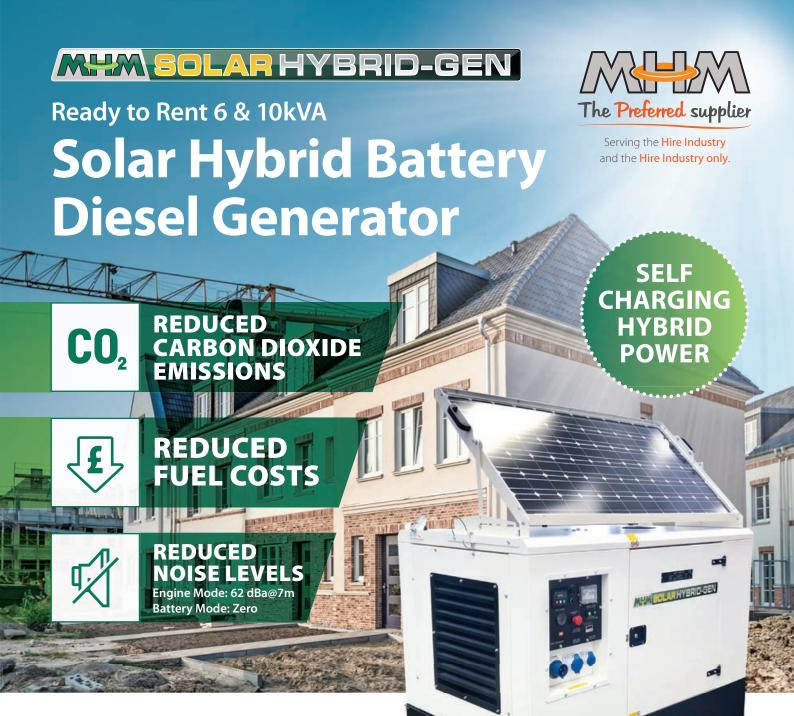




If you would like a visit from one of our sales team, feel free to contact the office today.







Due to strong market demand, MHM have designed, built and launched a sustainable alternative to a standard diesel generator – the MHM Solar Hybrid-Gen.

This new hybrid generator provides 6 or 10kVA power via a combination of **solar** and **battery** power with back-up from a small diesel engine.

**THINK GREEN**  **THINK CLEAN**  **READY TO** RENT

**READY FOR** WORK

To find out more about our Solar Hybrid Battery Diesel Generators call MHM TODAY on 0808 168 9099 sales@mhmplant.com or rehire@mhmplant.com

www.mhmplant.com f 💆 🖸 🛅





# Solar Hybrid Technology //



When looking for a robust, reliable, good quality solar hybrid battery diesel generator look no further than our solar hybrid generator range.

Solar, Hybrid Battery & Diesel Rugged & Reliable Power



#### **Features**

6 or 10kVA (230V) combined Solar, Battery & Generator AC Aux Power

Linz alternator

AGM sealed lead acid batteries

Fully adjustable roof mounted high efficiency solar panel

Kubota diesel engine

Exclusive MHM engine protection shutdown system

Certified lifting eye

Fully bunded base (110%)

Auto recharge cycle

#### Benefits

Plenty of power to meet the demands of small generator hire

Heavy duty and proven reliability

Robust, durable and long lasting

Providing power to the batteries in all UK weather conditions

World class performance and water cooled

In the case of low fuel, low oil pressure, high engine temp and battery charge failure

For safe onsite lifting

To retain all spilt fluids

Nice and simple usability

Specification

	Gene	rator	Bat Pov	tery wer	١	loise	e Lev	el		_	e e		<b>.</b>	RPM)		[]	tor tant Irs)	9	ad.	e Time o Full	еш		iensi nach		Fuel)	Soc configi	ket uration
Model	6 4.8	OV	23	OV	Go Mo		Bat Mo		Battery	Solar Panel	Engine Make	RPM	Engine Type	Engine speed (RPM)	Cooling	Fuel Tank (L)	Diesel Generator Runtime 'Constant Load'@ 75% (Hrs)	rv Rinti	Constant Load	echarg empty to	ng System		only (mm)		Weight (No	1ph (	230V)
	kVA	kW	kVA	kW	LWA	dBa@7m	LWA	dBa@7m	e e	Sol	Engi		Eng	Engine	3	Fuel	Diesel Runtin Load'	Raffe	Cons	Battery Recharge Time (Hrs) – Empty to Full	Starting !	L	w	н	Dry Wei	32A	16A
MGTP 6000 Solar Hybrid-Gen	6	4.8	6	4.8	90	65	0	0	AGM Sealed Lead Acid	300W	Kubota	3000	Z482	3000	Water	62	35	1kVA 2 Hrs	5kVA 15 Mins	4	Deepsea 3110	1780	1080	1370	650kg	1	1
MGTP 10000 Solar Hybrid-Gen	10	8	10	8	87	62	0	0	AGM Sealed Lead Acid	300W	Kubota	1500	D1105	1500	Water	40	20	1kVA 8 Hrs	9kVA 15 Mins	5	Deepsea 3110	2200	1100	1450	1050kg	1	1

only, actual machines supplied may differ in appearance and specification.

# Battery Packs //





When looking for robust, reliable, good quality Ready to Rent battery storage pack look no further than our 0.75kVA-24kVA battery pack range.



Battery Storage Packs Rugged & Reliable Power







#### BP-1 (Mini) 0.75kVA/ 1.5kWh



#### BP-2 (Small) 3kVA/9kWh



Optional extras Road-tow









BP-3 (Medium) 7kVA/ 24kWh

### BP-4 (Large) 24kVA/60kWh

#### **Features**

0.75 - 24kVA / 1.5 - 60kWh battery power storage

Lithium iron phosphate battery

Battery charge level indicator

(AGS/S) Auto generator Start/Stop (BP-2, BP-3 & BP-4)

Robust carry handle / Lifting eyes / Fork pockets

13A to 63A sockets (230V - 400V)

16A to 63A (230V - 400V) recharge cable

Solar panel compatible

#### Benefits

Suitable for very light to large power requirements on site

Heavy, duty, robust & proven reliability

Clearly shows battery charge status (ie. low or full)

Connect to generator for auto Start/Stop facility

For flexible and safe lifting on site

Easy plug & play connectivity

Recharge from mains or a suitable size generator from 2.5 to 5 hours

Connect to a solar kit for renewable power recharge

#### **COMING SOON!**



Fixed Panel Solar Kit //



MHM FLEXI SOLAR

Flexible Panel Solar Kit //

		Per	formance							Bat	tery					Dim	onci	ons	W		Soci	cet Co	nfigu	ıratio	n	
	<b>≣</b> - ±	25	ge	a de			a	es			of (DOD)	ting ure	<b>Fime</b> harge)	<u>a</u>		- t	atte	ry	ight bad to	0u	tput l	Plug	In	nput F	Plug	
Model	Maximi Powe Outpu	Batte Capaci	OutputVoltage	Recharge Time	Battery Run Time @ Constant Load	Battery	Battery Type	No. of Batteries	Cooling	Protection	arge a	Opera perat	<b>torage Ti</b> e&notonch	Discharge	Cycle Time		road		<b>Wei</b> withro	44	(230V)	1ph (400V)	1nh	(230V)	1ph	(400A)
	kVA	kWH	0utp	Hours		"	Bat	No. o		Pr	Disch	ச⊨	Safe Si (Notinus	Self	ځ	L	W	н	Kg	13A	16A	63A	13A	16A	63A	
BP-1 (Mini)	0.75	1.5	230V (1ph)/50Hz	2.5 @3A	1.25kVA / 5A: <b>5 Sec</b>	ate	LA3016, Life PO4 Longlife	1	Air (Fan Assisted)	IP20	95%	0 to 40°C	6 Months	6% per day	6000 Cycles	600	200	415	29	2	-  -	-	1 (to C13)		-	
BP-2 (Small)	3	9	230V (1ph)/50Hz	5@20A	7.5kVA / 30A: <b>5 Sec</b> 3kVA / 12A: <b>2¾ Hrs</b> 1.5kVA / 6A: <b>5½ Hrs</b> 0.5kVA / 2A: <b>32 Hrs</b>	Phosph	LA3016, Life PO4 Longlife	6	Air (Fan Assisted)	IP44	95%	0 to 40°C	6 Months	6% per day	6000 Cycles	680	670	850	142	-	2 -	-	-	1 -	-	
BP-3 (Medium)	7	24	230V (1ph)/50Hz	4@28A	18.5kVA / 74A: <b>5 Sec</b> 7kVA / 28A: <b>3</b> ¼ <b>Hrs</b>		LA3016, Life PO4 Longlife	16	Air (Fan Assisted)	IP44	95%	0 to 40°C	6 Months	6% per day	6000 Cycles	1200	800	1307	450	-	- 2	-	-	- 1	-	

3 @28A

56kVA / 56A: **5 Sec** 24kVA / 24A: **5 Min** 

# Generators // Range 1.25-8.75kVA



When looking for robust, reliable, good quality Ready to Rent petrol generators look no further than our 1.25–8.75 generator range.

Silent, Super Silent & Extra Super Silent Rugged & Reliable Power





#### EU10i 1.25kVA Petrol Gen

#### EU22i 2.75kVA Petrol Gen





EU30is 3.75kVA Petrol Gen

EU70is 8.75kVA Petrol Gen

#### **Features**

1.25-8.75kVA (230V) AC Power

Unique Honda inverter alternator

Extra Super Silent metal and plastic construction

Low oil alert

From only 13kgs to 118kgs

Complete with carry handle or trolley kit

Benefits

Power to run a variety of small tools & equipment on site

Heavy duty and proven reliability

Super quiet, robust and durable

Automatically shuts down engine if engine oil is low

Extremely lightweight and portable

For nice and easy manoeuvrability, transport and storage


Specification

APPROVED

#### Dimensions 1ph (230V) 13A 16A 15kg EU10i N/A N/A 1.25 52 GXH50 Petrol Forced Air 0.5 4 Recoil 451 242 379 13kg N/A N/A 425 EU22i GXR120 Petrol Forced Air 3.6 Recoil 290 21kg 24.5kg Recoil & Electric EU30is N/A 74 49 GX200 6.5 Forced Air 1.6 13 8 658 482 570 74kg Variable 'Max 3600 EU70is N/A N/A GX390 19.5 6.5 700 137kg

only, actual machines supplied may

differ in appearance and specification





When looking for robust, reliable, good quality Ready to Rent petrol or diesel generators look no further than our 3–160kVA generator range.

Silent, Super Silent & Extra Super Silent Rugged & Reliable Power











#### MG 3000 3kVA Petrol Gen







### MG 3500 3.5kVA Petrol Gen



Petrol engine: HONDA Alternator: mecc alte





MG 5000 5kVA Petrol Gen

MG 6500 6.5kVA Petrol Gen

#### **Features**

230V/110V AC Aux Power

Mecc Alte alternator

Honda petrol engine

Metal top box for alternator\* & strong wrap around frame

All low kgs

### Benefits

Plenty of power to run a variety of tools on site

Heavy duty and proven reliability

Power, reliability & robust strength

Great protection in rental environment

Extremely light weight

٠	•	•
		(
		7

	Phase	Power (400V)		ngle Pov				ise vel	Make		pe		(1)	Runtime d (Hours)	System		ensio		(No Fuel)	(Fuel Full)		Sock	et con	ifigur	ation			rd wi acility	
Model	Three	Power	23	οV	11	ΟV	LWA	dBa@7m	Engine Ma	RPM	Engine Typo	Cooling	Fuel Tank	Average Run @75% Load (F	Starting Sys		hine ( (mm)		eight	<b>Net Weight</b> (Fi	3p (40			ph 0V)	1p (11	oh OV)	(400V)	(230V)	(110V)
		kW	kVA	kW	kVA	kW		dBa	-				Œ	Ave @759	Sta	L	W	Н	DryW	WetV	32A	16A	32A	16A	32A	16A	3ph	hq.	1ph
MG 3000	N/A	N/A	3	2.4	3	2.4	96	71	Honda	3000	GX160	Air	3.6	3.6	Recoil	590	410	445	37kg	41kg	-	-	-	1	-	1	-	-	-
MG 3500	N/A	N/A	3.5	2.8	3.5	2.8	96	71	Honda	3000	GX200	Air	3.6	3.6	Recoil	590	410	445	38kg	42kg	-	-	_	2	1	1	-	-	-
MG 5000	N/A	N/A	5	4.0	5	4.0	96	71	Honda	3000	GX270	Air	6	3.7	Recoil	680	515	540	58kg	64kg	-	-	-	2	1	1	-	-	-
MG 6500	N/A	N/A	6.5	5.2	6.5	5.2	96	71	Honda	3000	GX390	Air	6.5	2.7	Recoil	680	515	540	71kg	78kg	-	-	1	2	1	2	-	-	-



When looking for robust, reliable, good quality Ready to Rent petrol or diesel generators look no further than our 3–160kVA generator range.

Silent, Super Silent & Extra Super Silent Rugged & Reliable Power



Petrol engine: VANGUARD Alternator: mecc alte



#### MG 12000 12kVA Petrol Gen

#### MG 4000 SD 4kVA Diesel Gen







#### MG 4000 SD/ES 4kVA Diesel Gen

MG 6000 SSY 6kVA Diesel Gen

#### **Features**

230V/110V AC Aux Power

Mecc Alte or Linz alternator

Vanguard petrol or Lombardini/ Kohler diesel engine

Metal top box for alternator & strong wrap around frame\*

Complete with trolley kit<sup>†</sup>

All low kgs

### Benefits

Plenty of power to run a variety of tools on site

Heavy duty and proven reliability

Power, reliability & robust strength

Great protection in rental environment

For nice and easy manoeuvrability and storage

Extremely light weight

Specification

	Phase	Power (400V)	Si	ngle Por	Pha ver		No Le	ise vel	ıke		Туре		( <u>r</u>	je Runtime .oad (Hours)	tem		ensio		o Fuel)	(Fuel Full)	So	cket	t con	figu	ratio	on		rd wi	
Model	Three	Power	23		11	oV	WA	dBa@7m	En gine Make	RPM	Engine Ty	Cooling	<b>Fuel Tank</b>	Average Rur @75% Load (ł	Starting System		hine ( (mm)		Weight (N	Veight (F	3p (40		1p (23		1p (110	oh OV)	(400V)	1ph (230V)	(110V)
		kW	kVA	kW	kVA	kW	_	dBa					æ	Ave @75	Sta	L	w	н	DryV	WetV	32A	16A	32A	16A	32A	16A	3ph	1ph	1ph
MG 12000	N/A	N/A	12	9.6	12	9.6	100	75	Vanguard	3000	V-Twin	Air	8.5	2.5	Electric	1055	675	755	138kg	147kg	-	-	1	2	1	2	-	-	-
MG 4000 SD	N/A	N/A	4	3.2	4	3.2	95	70	Kohler/Lombardini	3000	15LD350	Air	13	13	Recoil	765	525	590	71kg	84kg	-	-	1	1	1	1	-	-	-
MG 4000 SD/ES	N/A	N/A	4	3.2	4	3.2	95	70	Kohler/ Lombardini	3000	15LD350	Air	13	13	Electric	765	525	590	79kg	92kg	_	_	-	1	1	1	-	-	-
MG 6000 SSY	N/A	N/A	6	4.8	6	4.8	90	65	Yanmar	3000	L100AE	Air	25	18	Deepsea 3110 c/w two wire Auto Start/ Stop facility	1050	590	750	182kg	203kg	-	-	1	1	1	2	-	-	-



#### Designed in the UK Built in Italy

# Generators // Range 3-160kVA



When looking for robust, reliable, good quality Ready to Rent petrol or diesel generators look no further than our 3–160kVA generator range.

Silent, Super Silent & Extra Super Silent Rugged & Reliable Power



Diesel engine: YANMAR Alternator: Optional extras Road-tow Kit

Kubota

Alternator:

LINZ



Diesel engine: YANMAR Alternator: Optional extras Road-tow Kit

MG 6000 SSY-ECO 6kVA Diesel Gen

#### MG 6000 E/SSY 6kVA Diesel Gen



Diesel engine: Kubata Alternator: Optional extras Road-tow

MG 6000 SSK 6kVA Diesel Gen

#### MG 8000 SSK 8kVA Diesel Gen

#### **Features**

230V/110V AC Aux Power

Linz alternator

Yanmar or Kubota diesel engine

MHM engine protection shutdown system

Eco Auto Start/Stop mode allows the generator to automatically stop & start according to generator power demand\*

Fully bunded base (110%)

Certificated lifting eye

Complete with trolley kit + folding handles

## Benefits

Plenty of power to meet the demands of small generator hire

Heavy duty and proven reliability

Power, reliability & robust strength

In the case of low fuel, low oil pressure and battery charge failure

The Eco system reduces noise, fuel consumption and carbon emissions

To retain all spilt fluids

For extra safe on site lifting

For nice and easy manoeuvrability and storage

		2
	ç	
	I	
	Š	

	)
.≃	
+	,
$\sim$	5
C	)
Ū	
	)
Ũ	)
	)
V	)

	Phase	(400V)	Sir		Ph wer			ise vel	Make		pe		(-)	e Runtime oad (Hours)		Dim – n	ensi 1ach		o Fuel)	(Fuel Full)	So	cket	con	figu	ratio	on		rd w icilit	
Model	Three	Power (400V)	23		11	ΟV	WA	@ <b>7m</b>	En gine Ma	RPM	Engine Type	Cooling	<b>Fuel Tank</b>		Starting System		only mm		leight (No	Wet Weight (Fi	3p (40		1p (23		1p (110	oh 0V)	(400V)	(230V)	(110V)
		kW	kVA	kW	kVA	kW		dBa	ā				Œ	Averac @75%		L	W	Н	DryW	WetV	32A	16A	32A	16A	32A	16A	3ph	1ph	1ph
MG 6000 SSY-ECO	N/A	N/A	6	4.8	6	4.8	90	59	Yanmar	3000	L100AE	Air	25	18	Electric	1050	590	750	182kg	203kg	-	-	1	1	1	2	-	-	-
MG 6000 E/SSY	N/A	N/A	6	4.8	6	4.8	84	59	Yanmar	3000	L100AE	Air	25	18	Deepsea 3110 c/w two wire Auto Start/ Stop facility	1020	645	830	199kg	224kg	-	-	1	1	1	2	-	-	-
MG 6000 SSK	N/A	N/A	6	4.8	6	4.8	89	64	Kubota	3000	Z482	Water	40	22	Deepsea 3110 c/w two wire Auto Start/ Stop facility	1280	710	880	265kg	305kg	-	-	1	1	1	2	-	~	~
MG 8000 SSK	N/A	N/A	8	6.4	8	6.4	89	64	Kubota	3000	D722E	Water	40	16	Deepsea 3110 c/w two wire Auto Start/ Stop facility	1280	710	880	298kg	338kg	-	-	1	2	2	1	-	~	~



When looking for robust, reliable, good quality Ready to Rent petrol or diesel generators look no further than our 3–160kVA generator range.


Silent, Super Silent & Extra Super Silent Rugged & Reliable Power



IMAGE COMING

Diesel engine: Kubata Alternator: Optional extras

Road-tow



Diesel engine: Kubata Alternator:

LINZ Optional extras

Road-tow

#### MG 10000 SSK 10kVA Diesel Gen











Diesel engine: Kubata

Alternator:



Optional extras



Road-tow



MG 15000 SSK-MV Multi Voltage 15kVA Diesel Gen

MG 10000 SSK-ECO 10kVA Diesel Gen

#### **Features**

230V/110V AC Aux Power

Linz alternator

Kubota diesel engine

MHM engine protection shutdown system

Eco Auto Start/Stop mode allows the generator to automatically stop & start according to generator power demand\*

Fully bunded base (110%)

Certificated lifting eye

Complete with trolley kit

#### Benefits

Plenty of power to meet the demands of small generator hire

Heavy duty and proven reliability

Power, reliability & robust strength

In the case of low fuel, low oil pressure and battery charge failure

The Eco system reduces noise, fuel consumption and carbon emissions


To retain all spilt fluids

For extra safe on site lifting

For nice and easy manoeuvrability and storage

# Specification

	Phase	(400V)	Sin	igle Pov		ase	No Le		Make		Туре		(1)	rtime Iours)		Dim – n	ensi nach		(No Fuel)	(Fuel Full)	Soc	cket	con	figu	rati	ion		rd v acili	vire ty
Model	Three	Power (400V)	23	οV	11	οV	WA	<b>@7m</b>	Engine Ma	RPM	Engine Ty	Cooling	<b>Fuel Tank</b>	Average Runtime @75% Load (Hours)	Starting System		only (mm)		eight	/eight (F	3p (40)	h 0V)	1p (23)		1p (11	ph OV)	(400V)	(230V)	(110V)
	kVA	kW	kVA	kW	kVA	κM	=	dBa					Œ	Ave @759		ι	W	Н	Dry W	WetV	32A	16A	32A	16A	32A	16A	3ph (	1ph (	1ph (
MG 10000 SSK	N/A	N/A	10	8.0	10	8.0	89	64	Kubota	3000	D722E	Water	40	14	Deepsea 3110 c/w two wire Auto Start/ Stop facility	1280	710	880	304kg	344kg	-	-	1	2	2	1	-	V	~
MG 10000 SSK-ECO	N/A	N/A	10	8.0	10	8.0	89	64	Kubota	3000	D722E	Water	40	14	Electric	1280	710	880	304kg	344kg	-	-	1	2	2	1	-	~	~
MG 10000 SSK-3ph	10	8	3.3	2.6	-	- 1	89	64	Kubota	3000	D722E	Water	40	14	Deepsea 3110 c/w two wire Auto Start/ Stop facility	1280	710	880	304kg	344kg	1	-	-	1	-	-	~	~	_
MG 15000 SSK-MV	15	12	15	12	12	9.6	88	63	Kubota	3000	D1105	Water	40	3.7	Deepsea 3110 c/w two wire Auto Start/ Stop facility	1400	635	780	425kg	465kg	1	-	2	2	3	1	~	~	~





When looking for robust, reliable, good quality Ready to Rent petrol or diesel generators look no further than our 3–160kVA generator range.

Silent, Super Silent & Extra Super Silent Rugged & Reliable Power



Diesel engine:
Kubota
Alternator:

Optional extras

Road-tow
Kit

AMF/ATS Box



Diesel engine:

Alternator:

LINZ

Optional extras

Road-tow Kit

AMF/ATS Box

#### MGTP 16 SSK-MV Multi Voltage 16kVA Diesel Gen





Diesel engine: YANMAR Alternator:

4874

Optional extras



AMF/ATS Box



Diesel engine:

Alternator:

4/8/24





#### MGTP 20 SSY-MV Multi Voltage 20kVA Diesel Gen

#### MGTP 25 SSK-MV Multi Voltage 25kVA Diesel Gen

#### **Features**

Multi-voltage AC Aux Power (400V / 230V / 110V)\*

Linz alternator (AVR)

Kubota or Yanmar diesel engine

Deepsea generator controller

MHM-Gen engine protection shutdown system

3 way fuel valve

12V battery isolator switch

Emergency stop button

Fully bunded base (110%)

Engine oil drain pump

#### Benefits

Hugely versatile with a massive advantage in the rental market

Heavy duty and proven reliability

World class performance and watercooled

Simple & easy generator management & control

In the case of low fuel, low oil pressure, high engine temp and battery charge failure

Easy connectivity to external fuel tank

Reduces flat battery breakdowns


A must on any UK site

To retain all spilt fluids

Reducing service time

\* MGTP 16 SSK-MV, MGTP 20 SSK-MV and MGTP 25 SSK-MV only

	hase	(400V)			Pha wer			ise vel	ake		Туре		( <u>r</u> )	time Iours)			nensi nach		o Fuel)	rel Full)	S	ocke	et co	nfig	jura	atio	n		d wir	
Model	9	Power	23	οV	11	οV	WA	@ <b>7m</b>	gine M	RPM	Engine Ty	Cooling	ıel Tank	age Run % Load (H	Starting System		only (mm		Weight (No	Weight (Fuel		3ph 400\		1p (230		1p (110	h (V)	400V)	(230V)	liuv)
		kW	kVA		kvA	κM	=	dBa			-		æ	Aver @75%			w	Н	Dry W	Wet M	63A	32A	16A	32A	16A	32A	16A	3ph (	Jph (	ıldı
MGTP 16 SSK-MV	16	12.8	16	12.8	16	12.8	88	63	Kubota	1500	V2203 (Stage 3A)	Water	120	28	Deepsea 3110 c/w two wire Auto Start/ Stop facility	1850	900	1400	700kg	820kg	-	1	-	2	2	3	1	~	v .	/
MGTP 20 SSK-MV	20	16	20	16	20	16	88	63	Kubota	1500	V2203 (Stage 3A)	Water	120	26	Deepsea 3110 c/w two wire Auto Start/ Stop facility	1850	900	1400	705kg	825kg	-	1	-	2	2	3	1	~	v .	/
MGTP 20 SSY-MV	20	16	20	16	20	16	88	63	Yanmar	1500	TBA (Stage 5)	Water	120	26	Deepsea 3110 c/w two wire Auto Start/ Stop facility	1850	900	1400	705kg	825kg	-	1	-	2	2	3	1	~	v .	7
MGTP 25 SSK-MV	25	20	25	20	25	20	88	63	Kubota	1500	V2203 (Stage 3A)	Water	120	24	Deepsea 3110 c/w two wire Auto Start/ Stop facility	1850	900	1400	705kg	825kg	-	1	-	2	2	3	1	~	V 1	/





When looking for robust, reliable, good quality Ready to Rent petrol or diesel generators look no further than our 3–160kVA generator range.

Silent, Super Silent & Extra Super Silent Rugged & Reliable Power



Diesel engine: **IVECO** 

Alternator:

Optional extras Road-tow



AMF/ATS Rox



Diesel engine:

**IVECO** 

Alternator:

Optional extras



Road-tow Kit



AMF/ATS Rox

#### MGTP 33 SSF 33kVA Diesel Gen





Optional extras



Road-tow Kit



#### MGTP 45 SSF 45kVA Diesel Gen



Diesel engine: **IVECO** 

Alternator:

Optional extras



AMF/ATS Box

### MGTP 60 SSF 60kVA Diesel Gen

#### **Features**

230V/110V AC Aux Power

Linz alternator

Kubota diesel engine

MHM engine protection shutdown system

Eco Auto Start/Stop mode allows the generator to automatically stop & start according to generator power demand\*

Fully bunded base (110%)

Certificated lifting eye

Complete with trolley kit

### MGTP 80 SSF 80kVA Diesel Gen

#### Benefits

Plenty of power to meet the demands of small generator hire

Heavy duty and proven reliability

Power, reliability & robust strength

In the case of low fuel, low oil pressure and battery charge failure


The Eco system reduces noise, fuel consumption and carbon emissions

To retain all spilt fluids

For extra safe on site lifting

For nice and easy manoeuvrability and storage

	hase	(400V)		gle Pov		ase	No Le				pe		(T)	time lours)			nensi nach		o Fuel)	rel Full)	Sc	cke	et co	nfig	ura	tion		ard v acili	
Model	بو	Power	23	οV	11	οV		@ <b>7m</b>	En gine Make	RPM	Engine Ty	Cooling	ıel Tank	age Run %Load (H	Starting System		only (mm		<b>/eight</b> (No	Weight (Fuel		3ph 100\		1pl (230)		1ph 110V	(400V)	230V)	
	kVA	kW		kW	kvA	kW	5	dBa					æ	Aver @75%		ι	W	Н	Dry W	Wet M	125A	63A	32A	32A	16A	32A	ے ا		1ph (
MGTP 33 SSF	33	26.4	11	8.8	N/A	N/A	88	63	FPT (Iveco)	1500	FPT F32SM1F (Stage 3A)	Water	120	18	Deepsea 7310 c/w two wire Auto Start/ Stop facility	2025	950	1600	950kg	1070kg	1	1	-	3	2	-   -	~	· ~	-
MGTP 45 SSF	45	36	15	12	N/A	N/A	88	63	FPT (Iveco)	1500	N45 SM1F (Stage 3A)	Water	250	31	Deepsea 7310 c/w two wire Auto Start/ Stop facility	2142	1070	1750	1382kg	1682kg	_	1	1	4	2	-   -	~	· ~	-
MGTP 60 SSF	60	48	20	16	N/A	N/A	88	63	FPT (Iveco)	1500	N45 SM1F (Stage 3A)	Water	250	21	Deepsea 7310 c/w two wire Auto Start/ Stop facility	2160	1070	1760	1300kg	1550kg	1	1	1	4	2	-   -	~	· ~	-
MGTP 80 SSF	80	64	26.6	21.3	N/A	N/A	88	63	FPT (Iveco)	1500	N45 TE1F (Stage 3A)	Water	250	16	Deepsea 7310 c/w two wire Auto Start/ Stop facility	2600	1180	1620	1400kg	1650kg	1	1	1	4	2	-   -	V	· ~	





When looking for robust, reliable, good quality Ready to Rent petrol or diesel generators look no further than our 3–160kVA generator range.

Silent, Super Silent & Extra Super Silent Rugged & Reliable Power

The Preferred Supplier

Serving the Hire Industry and

the Hire Industry only.





Optional extras

Road-tow Kit



AMF/ATS Box

#### MGTP 100 SSF 100kVA Diesel Gen



Diesel engine:

IVECO

Alternator:

LINZ















#### MGTP 160 SSF 160kVA Diesel Gen

#### **Features**

Three Phase AUX Power (400V)

Linz alternator (AVR)

FPT (Iveco) diesel engine

Deepsea generator controller

MHM-Gen engine protection

shutdown system

3 way fuel valve

12V battery isolator switch

Emergency stop button

Fully bunded base

Engine oil drain pump

#### Benefits

Plenty of power to meet the demands of medium generator hire

Heavy duty and proven reliability

World class performance and watercooled

Simple & easy generator management & control

In the case of low fuel, low oil pressure, high engine temp and battery charge failure

Easy connectivity to external fuel tank

Reduces flat battery breakdowns

A must on any UK site

To retain all spilt fluids

Reducing service time

	Model	8				Ph wer			vel wel	gine Ma	RPM	Engine Type	Cooling	el Tank (L)	age Runtime Load (Hours)	Starting System	-n	nensi nachi only (mm)	ine	eight (No Fuel)	eight (Fuel Full)		3ph		nfig 1pl (230	h	1ph	f	ard vacil	
			ΚM	kVA	kW	kVA	κM	3	dBa			ā		Ē	Avera @75%		L	W	Н	Dry W	WetW	125A	63A	32A	32A	16 A	32A	3nh (	1ph (	Jph (
Ī	MGTP 100 SSF	100	80	33	26.4	N/A	N/A	88	63	FPT (Iveco)	1500	N45 TE2F (Stage 3A)	Water	250	13	Deepsea 7310 c/w two wire Auto Start/ Stop facility	2600	1180	1620	1690kg	1940kg	1	1	1	4	2	-   -	-	~	-
	MGTP 160 SSF	154	123	53	42	-	-	88	63	FPT (Iveco)	1500	NEF67TE1PV	Water	450	17	Deepsea 7310 c/w two wire Auto Start/ Stop facility	3250	1350	1945	2400kg	2850kg	1	1	1	4	2	-   -	-	~	

#### Designed in the UK Built in Italy

When looking for robust, reliable, good quality Event Ready diesel generators look no further than our 6–20kVA generator range.

Generators // Range 6-20kVA

**Ultra Ouiet** Rugged & Reliable Power



Diesel engine: Kubata

Alternator:

Optional extras



AMF/ATS Rox



Diesel engine: Kubata

Alternator:

Optional extras



AMF/ATS

## MGTP 6 S-EVENT Event Ready 6kVA Diesel Gen



Diesel engine: Kubota

Alternator: 

Optional extras



Kit



### MGTP 10 S-EVENT Event Ready 10kVA Diesel Gen



Diesel engine: Kubota

Alternator:

Optional extras



AMF/ATS

MGTP 15 S-EVENT Event Ready 15kVA Diesel Gen

MGTP 20 S-EVENT Event Ready 20kVA Diesel Gen

#### **Features**

230V/400V Aux Power

Linz alternator

Kubota diesel engine

Exclusive MHM-Gen engine protection shutdown system

3 way fuel valve

12V battery isolator switch

Emergency stop button

ELR bypass switch (activated by key only)\*

Fully bunded base (110%)

Engine oil drain pump

Central lifting eye, fork pockets & bump protectors\*

#### Benefits

Plenty of power to meet the demands of small to medium event hire

Heavy duty and proven reliability

World class performance and watercooled

In the case of low fuel, low oil pressure, high engine temp and battery charge failure

Easy connectivity to an external fuel tank

Reduces flat battery breakdowns

A must on any UK site

Turn off the ELR to avoid nuisance tripping when powering special event equipment

To retain all spilt fluids

Reducing service time

Flexible & safe lifting on site

	d	
	d	
	n	
	'n	
	7	
	2	
	7	
H		
H	1	
H		
H		
HALL	7	
HALL	7	
HALL		
HALL	7	
THAT I	C-FVFN	
THAT I	7	
THAT I	C-FVFN	
THAT I	C-FVFN	
THAT I	C-FVFN	
THAT JOY	C-FVFN	
FIATIL OVO	C-FVFN	
FIATIL OVO	C-FVFN	
THAT O VOL	D S C - T / F / D	
FIATIL OVO	C-FVFN	
THAT O VOL	D S C - T / F / D	
THAT O VOL	D S C - T / F / D	
THAT O VOL	D S C - T / F / D	
THAT O VOTO	M-1 D S C-F/Y-N 3	
THAT O VOTO	M-1 D S C-F/Y-N 3	
THAT O VOL	M-1 D S C-F/Y-N 3	
THAT O VOTOR	May Do Carly D	
THAT O VOTOR	May Do Carly D	
THAT O VOTO	May Do Carly D	

	Phase	rer (400V)	Sir		e Ph we			oise eve			e e	Cooling Fuel Tank (L) Average Runtin @75% Load (Hou In the Cooling of the Cooling						ions ine	o Fuel)	uel Full)	Soc	cket	conf	igur	ation		ard v facili	
Model	Three	Power	23	οV	11	IOV	AIA	mZm	Engine Make	RPM	Engine Type	Cooling	el Tank	age Run %Load (H	Starting System		only mm		/eight (No	Wet Weight (Fuel Full)	3p (40		1p (230		1ph (110V	) (////////////////////////////////////	(230V)	(110V)
			kVA	kW	kVA	kW		dBa	<u></u>				æ	Avel @759		L	w	Н	Dry We	Wet W	63A	32A	32A	16A	32A	2nh/	1ph (	1ph (
MGTP 6 S-EVENT	N/A	N/A	6	4.8	N/A	N/A	A 81	0 50	Kubota	1500	D1105	Water	300	176	Deepsea 3110 c/w two wire Auto Start/Stop facility	1750	810	1525	802kg	1102kg	-	-	1	1	-   -	-   -	· V	-
MGTP 10 S-EVENT	N/A	N/A	10	8	N/A	N/	A 81	0 50	Kubota	1500	D1105	Water	300	157	Deepsea 3110 c/w two wire Auto Start/ Stop facility	1750	810	1525	810kg	1110kg	-	-	1	2	-   -	-   -	· /	-
MGTP 15 S-EVENT	15	12	5	4	N/A	N/A	A 8	0 50	Kubota	1500	V2203 (Stage 3A)	Water	300	68	Deepsea 3110 c/w two wire Auto Start/ Stop facility	2300	850	1600	1250kg	1550kg	_	1	2	2	-   -	·	1	-
MGTP 20 S-EVENT	20	16	6.6	5.3	N/A	N/	A 8	0 50	Kubota	1500	V2203 (Stage 3A)	Water	300	65	Deepsea 3110 c/w two wire Auto Start/ Stop facility	2300	850	1600	1250kg	1550kg	-	1	2	2	-   -	·	1	-

#### Designed in the UK Built in Italy

# Generators // Range 4-33kVA



When looking for robust, reliable, good quality Welfare Cabin Ready diesel generators look no further than our 4–33kVA welfare generator range.

Silent, Super Silent, Extra Super Silent & Extremely Compact Rugged & Reliable Power



Diesel engine:

KOHLER.

LEMBARDINI

Alternator:



Diesel engine:

YANMAR

Alternator:

Optional extras

Remote

Remote Start/Stop + timer control

MG 4000 (Welfare) 4kVA Diesel Gen

MG 6000 (Welfare Basic) 6kVA Diesel Gen

Gen CABIN READY engine:



Diesel engine:
YANMAR

Alternator:
mecc alte

Remote Start/Stop
Remote Start/Stop
Remote Start/Stop + timer control



Diesel engine:
YANMAR

Alternator:
Coptional extras

Remote
Start/Stop





Diesel engine: Kubota
Alternator:





Start/Stop Remote Start/Stop + timer control

MG 6000 (Welfare) 6kVA Diesel Gen

MG 6000 (Welfare Plus) 6kVA Diesel Gen

MG 6000 SSK (Welfare) 6kVA Diesel Gen

#### **Features**

Linz/ Mecc Alte alternator

Kohler/ Lombardini, Yanmar or Kubota electric start diesel engine (3000 rpm)

Emergency stop button

Exclusive MHM-Gen engine protection shutdown system

Welfare cabin ready

Large side door\*

#### Benefits

Heavy duty and proven reliability

Power, reliability, robust strength and world class performance

A must on any UK site

In the case of low fuel, low oil pressure and battery charge failure

Easy fit, plug and play cabin installation

Quick, easy access for servicing



	Ph	gle ase	No Le	ise vel	Aake		Type	βι	k (L)	Average Runtime @75% Load (Hours)			ensio hine	ns – only	i <b>ght</b> el)	Soc configi	ket ıration	Hard	wire fa	cility
Model		wer OV)	Ā	mZ	Engine Make	RPM	Engine	Cooling	Fuel Tank (L)	vera time	Starting System/Control Panel		(mm)		<b>y We</b> i No Fu			요)	<b>₽</b> ᢓ	4 <u>S</u>
	kVA	kW	2	dBa@7m	Eng		Ē		Ξ	Run		L	W	Н	ے م	32A	16A	% 40(	1ph (230V	1ph (110V)
MG 4000 (Welfare)	4	3.2	95	70	Kohler/Lombardini	3000	15LD350	Air	13	13	Electric	760	475	560	71kg	-	1	-	~	-
MG 6000 (Welfare Basic)	6	4.8	92	67	Yanmar	3000	L100AE	Air	25	18	Deepsea 3110 c/w two wire Auto Start/ Stop facility	1050	590	750	182kg	1	1	1	~	-
MG 6000 (Welfare)	6	4.8	79	54	Yanmar	3000	L100AE	Air	N/A	TBA	Deepsea 3110 c/w two wire Auto Start/ Stop facility	860	525	690	180kg	1	-	-	~	-
MG 6000 (Welfare Plus)	6	4.8	88	63	Yanmar	3000	L100AE	Air	32	23	Deepsea 3110 c/w two wire Auto Start/ Stop facility	825	506	1113	190kg	1	1	-	~	-
MG 6000 SSK (Welfare)	6	4.8	89	64	Kubota	3000	Z482	Water	40	22	Deepsea 3110 c/w two wire Auto Start/ Stop facility	1280	710	880	240kg	1	1	-	~	-

#### Designed in the UK Built in Italy

# Generators // Range 4-33kVA



When looking for robust, reliable, good quality Welfare Cabin Ready diesel generators look no further than our 4–33kVA welfare generator range.

Silent, Super Silent, Extra Super Silent & Extremely Compact Rugged & Reliable Power



Diesel engine: Kubata

Alternator:

Optional extras Remote



Diesel engine: Kubata

Alternator:

mecc alte Optional extras



Start/Stop

Remote Start/Stop + timer control

WELFARE CABIN READY

MG 8000 SSK (Welfare) 8kVA Diesel Gen

MG 9000 Compact (Welfare) 9kVA Diesel Gen

I.



Diesel engine: Kubota



Optional extras



Remote Start/Stop



Diesel engine: Kubata

Alternator: mecc alte

Optional extras



Remote Start/Stop + timer control

MG 10000 SSK (Welfare) 10kVA Diesel Gen

MG 10000 Cube (Welfare) 10kVA Diesel Gen



#### **Features**

Linz/ Mecc Alte alternator

Kubota diesel engine

Emergency stop button

Exclusive MHM-Gen engine protection shutdown system

Central lifting eye and fork pockets

Welfare cabin ready

Extremely compact\*

#### Benefits

Heavy duty and proven reliability

Power, reliability, robust strength and world class performance

A must on any UK site

In the case of low fuel, low oil pressure


and battery charge failure

Flexible and safe lifting on site

Easy fit, plug and play cabin installation

Ideal when saving space is important

	Phase	(230V)	No Le		ake		Type		(1)	Runtime ad (Hours)			ensio hine		<b>#</b> =	co	Soc nfigi		on	Hard	wire fa	icility
Model	Single	Power	N.	a@7m	gine M	RPM	ngine T	Cooling	Fuel Tank (L)	age Ru 6 Load (	Starting System/Control Panel		(mm)		ry Weight (No Fuel)	1	ph (	230V	)	(400V)	(230V)	(110V)
	kVA	kW	Ľ	dBa			<u></u>		æ	Average @75% Loa			w		O	125A	63A	32A	16A	3ph (	1ph (;	1ph (
MG 8000 SSK (Welfare)	8	6.4	89	64	Kubota	3000	D722E	Water	30	12.5	Deepsea 3110 c/w two wire Auto Start/ Stop facility	1280	710	880	300kg	-	-	1	2	-	~	-
MG 9000 Compact (Welfare)	9	7.2	88	63	Kubota	1500	D1105	Water	195	97.5	Deepsea 3110 c/w two wire Auto Start/ Stop facility	956	675	1753	415kg	-	1	1	2	-	~	-
MG 10000 SSK (Welfare)	10	8	89	64	Kubota	3000	D722E	Water	40	14	Deepsea 3110 c/w two wire Auto Start/ Stop facility	1280	710	880	304kg	-	-	1	2	-	~	-
MG 10000 Cube (Welfare)	10	8	79	54	Kubota	1500	D1105	Water	55	25	Deepsea 3110 c/w two wire Auto Start/ Stop facility	1100	790	1000	425kg	-	-	2	-	-	~	-



# Generators // Range 4-33kVA



When looking for robust, reliable, good quality Welfare Cabin Ready diesel generators look no further than our 4–33kVA welfare generator range.

Silent, Super Silent, Extra Super Silent & Extremely Compact Rugged & Reliable Power



Diesel engine: Kubota

Alternator:

mecc alte

Optional extras



Remote Start/Stop + timer control



Diesel engine: Kubota

Alternator:

mecc alte

Optional extras



Remote Start/Stop + timer control

WELFARE

**CABIN** 

MG 10000 Cube (Welfare/Longrun) 10kVA Diesel Gen

MG 12000 Compact (Welfare) 12kVA Diesel Gen



Diesel engine: Kubota

Alternator:





Remote Start/Stop Remote Start/Stop + timer control



Diesel engine: Kubota

Alternator:



Optional extras



Start/Stop + timer control

MG 12000 Cube (Welfare) 12kVA Diesel Gen

MG 12000 Cube (Welfare/Longrun) 12kVA Diesel Gen

#### **Features**

Linz/ Mecc Alte alternator

Kubota diesel engine (1500rpm)

Emergency stop button

Exclusive MHM-Gen engine protection shutdown system

Central lifting eye and fork pockets

Welfare cabin ready

Extremely compact

#### Benefits

Heavy duty and proven reliability

Power, reliability, robust strength and world class performance

A must on any UK site

In the case of low fuel, low oil pressure

and battery charge failure

Flexible and safe lifting on site

Easy fit, plug and play cabin installation Ideal when saving space is important



	Phase	· (230V)	No Le	ise vel	Make		Туре	9	(1)	ntime Hours)			ensio hine	ns –	jht (	COI	Soc nfigu	ket ıratio	on	Hard	wire fa	cility
Model	Single	Power	IA	mZ∉		RPM	gine	Cooling	Fuel Tank (L)	Average Runtime @75% Load (Hours)	Starting System/Control Panel		(mm)	····,	'y Weight (No Fuel)	1	ph (2	230V	)	(400V)	1ph (230V)	(110V)
	kVA	kW	N	dBa@7	ᇤ		Ē		Ē	Avera @75%		L	w	Н	ā -	125A	63A	32A	16A	3ph (4	Jph (	1ph (
MG 10000 Cube (Welfare/Longrun)	10	8	79	54	Kubota	1500	D1105	Water	301	137	Deepsea 3110 c/w two wire Auto Start/ Stop facility	1240	790	1410	475kg	-	-	2	-	-	~	-
MG 12000 Compact (Welfare)	12	9.6	88	63	Kubota	1500	D1305	Water	195	71	Deepsea 3110 c/w two wire Auto Start/ Stop facility	956	675	1753	415kg	-	1	1	1	-	<	-
MG 12000 Cube (Welfare)	12	9.6	84	59	Kubota	1500	V1505	Water	120	43	Deepsea 3110 c/w two wire Auto Start/ Stop facility	1500	815	1450	597kg	-	2	1	1	-	~	-
MG 12000 Cube (Welfare/Longrun)	12	9.6	84	59	Kubota	1500	V1505	Water	350	125	Deepsea 3110 c/w two wire Auto Start/ Stop facility	1500	815	TBA	672kg	-	2	1	1	-	<	_



# Generators // Range 4-33kVA



When looking for robust, reliable, good quality Welfare Cabin Ready diesel generators look no further than our 4–33kVA welfare generator range.

Silent, Super Silent, Extra Super Silent & Extremely Compact Rugged & Reliable Power



Diesel engine: Kubata

Alternator:

LINZ

Optional extras Remote



Remote Start/Stop + timer control



Diesel engine: Kubata

Alternator:

<u>LINZ</u>

Optional extras





WELFARE CABIN READY

MG 16000 Cube (Welfare) 16kVA Diesel Gen



Kubota Alternator:

Optional extras



Remote Start/Stop Remote Start/Stop + timer control

MG 16000 Cube (Welfare/Longrun) 16kVA Diesel Gen



Diesel engine: Kubota







Remote Start/Stop

Remote Start/Stop + timer control

MG 20000 Cube (Welfare) 20kVA Diesel Gen

MALM GE

MG 20000 Cube (Welfare/Longrun) 20kVA Diesel Gen



#### **Features**

Kubota diesel engine (1500rpm)

Emergency stop button

Exclusive MHM-Gen engine protection shutdown system

Central lifting eye and fork pockets

Welfare cabin ready

Extremely compact

#### Benefits

Heavy duty and proven reliability

Power, reliability, robust strength and world class performance

A must on any UK site

In the case of low fuel, low oil pressure

and battery charge failure


Flexible and safe lifting on site

Easy fit, plug and play cabin installation

Ideal when saving space is important

	$\subseteq$	Ξ
	$\overline{}$	`
		J
•	-	٦
	+	_
	π	3
	ı i	١
	_	–
Ĺ	$\stackrel{\sim}{\scriptscriptstyle{\sqsubset}}$	_
ر.	≟	
(.	==	ノニー)
ر.		_ ニノ、
٠.		ノニノノ
<u>.</u>		ノニノノつ

	Phase	(230)		ise vel	ake		Type		Ξ	ntime Hours)			ensio hine		<b>보</b> _	co		:ket urati	on	Hard	wire fa	cility
Model	Sinale	Power	A/	ø <b>7m</b>	Engine M.	RPM	Engine Ty	Cooling	el Tank	age Ru Load (	Starting System/Control Panel		(mm)		ry Weight (No Fuel)	1	lph (	230V	)	(400V)	(230V)	(110V)
	kVA	kW	Α	dBa(	ᇤ		ᇤ		Ē	Avera @75%		L	w	Н	ھَ ۔	125A	63A	32A	16A	3ph (4	1ph (	1ph (
MG 16000 Cube (Welfare)	16	12.8	87	62	Kubota	1500	D1703	Water	120	36	Deepsea 3110 c/w two wire Auto Start/ Stop facility	1500	815	1450	698kg	-	2	1	1	1	V	-
MG 16000 Cube (Welfare/Longrun)	16	12.8	87	62	Kubota	1500	D1703	Water	350	106	Deepsea 3110 c/w two wire Auto Start/ Stop facility	1500	815	TBA	773kg	-	2	1	1	1	~	_
MG 20000 Cube (Welfare)	20	16	88	63	Kubota	1500	V2203	Water	120	29	Deepsea 3110 c/w two wire Auto Start/ Stop facility	1500	815	1450	736kg	1	1	1	1	-	<b>V</b>	-
MG 20000 Cube (Welfare/Longrun)	20	16	88	63	Kubota	1500	V2203	Water	350	83	Deepsea 3110 c/w two wire Auto Start/ Stop facility	1500	815	TBA	811kg	1	1	1	1	-	<b>v</b>	_



## Generators // Range 4-33kVA



When looking for robust, reliable, good quality Welfare Cabin Ready diesel generators look no further than our 4–33kVA welfare generator range.

Silent, Super Silent, Extra Super Silent & Extremely Compact Rugged & Reliable Power



Diesel engine: Kubata Alternator:

LINZ Optional extras

Remote Start/Stop Remote Start/Stop + timer control

Diesel engine: Kubata

Alternator:

Optional extras

Remote Start/Stop

Remote Start/Stop + timer control

WELFARE

**CABIN** 

MG 25000 Cube (Welfare) 25kVA Diesel Gen





Diesel engine: YANMAR

Alternator:

LINZ





Remote Start/Stop + timer control



Diesel engine:

YANMAR Alternator:

Optional extras



Remote Start/Stop + timer control

MG 33000 Cube (Welfare) 33kVA Diesel Gen

MG 33000 Cube (Welfare/Longrun) 33kVA Diesel Gen

#### **Features**

Linz alternator

Kubota diesel engine (1500rpm)

Emergency stop button

Exclusive MHM-Gen engine protection shutdown system

Central lifting eye and fork pockets

Welfare cabin ready

Extremely compact

#### Benefits

Heavy duty and proven reliability

Power, reliability, robust strength and world class performance

A must on any UK site

In the case of low fuel, low oil pressure

and battery charge failure

Flexible and safe lifting on site

Easy fit, plug and play cabin installation Ideal when saving space is important



	Phase	(230V)		ise vel	ıke		Туре		(1)	rtime Iours)			ensio		# _	co	Soc nfigi	ket ırati	on		ırd w acilit	
Model	Single	Power	٧A	@ <b>7m</b>	Engine Ma	RPM	Engine Ty	Cooling	el Tank	age Run 6 Load (H	Starting System/Control Panel		hine (mm)		<b>ry Weigh</b> t (No Fuel)	1	lph (	230V	)	(400V)	(230V)	(110V)
	kVA	kW	3	dBa	.E		<u></u>		Fue	Aver @75%		L	W	Н	٥	125A	63A	32A	16A	3ph (	Jph (	1ph (
MG 25000 Cube (Welfare)	25	20	88	63	Kubota	1500	V2203-BG (Turbo)	Water	120	24	Deepsea 3110 c/w two wire Auto Start/ Stop facility	1500	815	1450	743kg	1	1	1	1	-	~	-
MG 25000 Cube (Welfare/Longrun)	25	20	88	63	Kubota	1500	V2203-BG (Turbo)	Water	350	70	Deepsea 3110 c/w two wire Auto Start/ Stop facility	1500	815	TBA	818kg	1	1	1	1	-	~	-
MG 33000 Cube (Welfare)	33	26.4	88	63	Yanmar	1500	4TNV-98 (Stage 3A)	Water	120	23	Deepsea 3110 c/w two wire Auto Start/ Stop facility	TBA	TBA	TBA	TBAkg	1	1	1	1	-	~	-
MG 33000 Cube (Welfare/ Longrun)	33	26.4	88	63	Yanmar	1500	4TNV-98 (Stage 3A)	Water	350	67.3	Deepsea 3110 c/w two wire Auto Start/ Stop facility	TBA	TBA	TBA	TBAkg	1	1	1	1	-	~	-



# Generators // Range 3-7.5kVA



When looking for robust, reliable, good quality Fusion (Tin 12) petrol and diesel generators look no further than our 3–10kVA Fusion (Tin 12) generator range.

Silent & Super Silent Rugged & Reliable Power



Petrol engine:
POWERED DY
HONDA

Alternator:
mecc alte

Optional extras



Petrol engine:
POWERED BY
HONDA

Alternator:
Mecc alte

Optional extras

Longrun

MG 3000 - Tin 12 3kVA Petrol Generator

MG 3500 - Tin 12 3.5kVA Petrol Generator



Petrol engine:
POWERED BY
HONDA

Alternator:
mecc alte

Optional extras





Petrol engine:
POWERED by
HONDA

Alternator:

Optional extras



Longrun

MG 5000 - Tin 12 5kVA Petrol Generator

MG 6500 - Tin 12 6.5kVA Petrol Generator

#### **Features**

3-5kVA (110V) AC Aux Power

Mecce Alte alternator

Honda petrol engine

Strong wrap-around frame

All low kgs

#### Benefits

Plenty of power to run small gas and water applications

Heavy duty and proven reliability and extra smooth wave form

Featuring low oil level shutdown

Great protection in tough environments

Extremely light weight

# Specification

		A N/A 3 2. A N/A 3.5 2.			Noise	Level	ake		Туре		(1)	Runtime ad (Hours)	System		nension chine c		(No Fuel)	(Fuel Full)		Sock	et con	figura	ition	
Model	23	OV	11	OV		m/	ine M	RPM	ine Ty	Cooling	Fuel Tank	ge Ru Load (	ē		(mm)		Weight (	ght (F	3ph (4	400V)	1ph (	23 <b>0V</b> )	1ph (1	110V)
		kW		kW	LWA	dBa@7m	Engi		Engine	3	Fuel	Averag @75%L	Starti		w		Dry Wei	Wet Weight	32A	16A	32A	16A	32A	16A
MG 3000 - Tin 12	N/A	N/A	3	2.4	96	71	Honda	3000	GX160	Air	3.6	3.6	Recoil	590	410	445	37kg	41kg	-	-	-	-	-	2
MG 3500 - Tin 12	N/A	N/A	3.5	2.8	96	71	Honda	3000	GX200	Air	3.6	3.6	Recoil	590	410	445	38kg	42kg	-	-	-	-	1	2
MG 5000 - Tin 12	N/A	N/A	5	4	96	71	Honda	3000	GX270	Air	6	3.7	Recoil	680	515	540	58kg	64kg	-	-	-	-	1	2
MG 6500 - Tin 12	N/A	N/A	6.5	5.2	96	71	Honda	3000	GX390	Air	6.5	2.7	Recoil	680	515	540	71kg	78kg	-	-	-	-	1	2



# Generators // Range 3-7.5kVA



When looking for robust, reliable, good quality Fusion (Tin 12) petrol and diesel generators look no further than our 3–10kVA Fusion (Tin 12) generator range.

Silent & Super Silent Rugged & Reliable Power





Longrun tank



Diesel engine: △LOMBARDINI Alternator: Optional extras

Recoil

MG 7500 - Tin 12 7.5kVA Petrol Generator

#### MG 4000 SD - Tin 12 4kVA Diesel Generator



MG 4000 SD/ES - Tin 12 4kVA Diesel Generator



#### **Features**

Tin 12 only † MG 4000 SD - Tin 12 and MG 4000 SD/ES - Tin 12 - Tin 12 only

4-7.5kVA (110V) AC Aux Power

Mecce Alte alternator

Honda petrol engine

Strong wrap-around frame\*

Complete with trolley kit + folding handles<sup>†</sup>

#### Benefits

Plenty of power to run medium and large gas and water applications

Heavy duty and proven reliability and extra smooth wave form


Featuring low oil level shutdown

Great protection in tough environments

For nice and easy manoeuvrability and storage

	Si	1/A N/A 7.5 6 1/A N/A 4 3.2			ise vel	Make		Туре		( <u>T</u> )	Runtime d (Hours)			ensio hine		(No Fuel)	(Fuel Full)		So	cket o	onfig	uratio	on		
Model	23	οV	11	οV		E	ne Ma	RPM	ine Ty	Cooling	Fuel Tank	ge Rui Load (	ng Sy		(mm)		ght ()		3ph (4	400V)	1ph (2	230 <b>V</b> )	1p	h (110	V)
		kW			LWA	dBa@7ı	Engine		Engine	3	Fuel	Averag @75% L	Starting S		w	н	Dry Weight	Wet Weight	32A	16A	32A	16A	63A	32A	16A
MG 7500 - Tin 12	N/A	N/A	7.5	6	96	71	Honda	3000	GX390	Air	6.5	2.5	Recoil	845	520	560	80kg	86kg	-	-	-	-	-	1	2
MG 4000 SD - Tin 12	N/A	N/A	4	3.2	95	70	Kohler/ Lombardini	3000	15LD350	Air	13	13	Recoil	765	525	590	71kg	84kg	-	-	-	-	-	1	2
MG 4000 SD/ES - Tin 12	N/A	N/A	4	3.2	95	70	Kohler/ Lombardini	3000	15LD350	Air	13	13	Electric	765	525	590	79kg	92kg	-	-	-	-	-	1	2

## Railtrack Approved (RT) Trackside Petrol & Diesel //




# Generators // Range 3-6.5kVA



When looking for a robust, reliable, good quality Railtrack approved petrol or diesel generator look no further than our 3–10kVA trackside generator range.

Standard & Silent Rugged & Reliable Power





Petrol engine:
POWERED BY
HONDA

Alternator:
Mecc alte

#### MG 3000 RT 3kVA Petrol Generator



Petrol engine:
POWERED BY
HONDA

Alternator:
mecc alte

MG 3500 RT 3.5kVA Petrol Generator

#### **Features**

Railtrack Approved

(110V only) CTE (55V-0-55V)

Mecc Alte alternator

Honda petrol engine

Strong wrap-around frame

Special stackable friendly frame

All low kgs

Extra large fuel tank

#### Benefits

Trackside Ready

Plenty of power to run a variety of tools on site

Heavy duty and proven reliability

Featuring low oil level shutdown

Great protection in rail environment

Simple and easy transport & storage

Extremely light weight

Extra long run time

Specification

	Phase	(110V)		ise vel	ıke		Туре	_	(1)	intime (Hours)	System		ensio		# C		Soc	ket con	figurat	ion	
Model	Single	Power	LWA	@ <b>7m</b>	Engine Make	RPM	Engine Ty	Cooling	Fuel Tank	ge Ru Load	Starting Sys	mad	chine ( (mm)	only	<b>Dry Weight</b> (No Fuel)	3ph (4	400V)	1ph (2	23 <b>0V</b> )	1ph (	110V)
	kVA	ΚM		dBa@7	.E		<b>=</b>		로	Avera @75%	Stal	L	w	н	٩	32A	16A	32A	16A	32A	16A
MG 3000 RT	3	2.4	96	71	Honda	3000	GX160	Air	11	11	Recoil	600	410	445	45kg	-	-	-	-	1	1
MG 3500 RT	3.5	2.8	96	71	Honda	3000	GX200	Air	11	11	Recoil	600	410	445	45kg	-	-	-	-	1	2





When looking for a robust, reliable, good quality Railtrack approved petrol or diesel generator look no further than our 3–10kVA trackside generator range.

Standard & Silent Rugged & Reliable Power



Petrol engine:
POWERED by
HONDA

Alternator:
Mecc alte

Optional extras

Trolley
kit



Petrol engine:

POWERED by
HONDA

Alternator:

Mecc alte

Optional extras

Trolley
kit

### MG 5000 RT 5kVA Petrol Generator







MG 4000 SD-RT 4kVA Diesel Generator

MG 4000 SD/ES-RT 4kVA Diesel Generator

#### **Features**

Railtrack Approved

(110V only) CTE (55V-0-55V)

Mecce Alte/ Linz alternator

Honda petrol or

Kohler/Lombardini diesel engine

All low kgs

Complete with electric starting system\*

#### Benefits

Trackside Ready

Plenty of power to meet the demands of small generator hire

Heavy duty and proven reliability

Featuring low oil level shutdown/

Power, reliability and robust strength

Extremely light weight

Effort-free start up

	Phase	(110V)	No Le		ıke		Туре		(1)	ye Runtime .oad (Hours)	tem		nensior		<b>=</b>		Soc	ket con	figurat	ion	
Model	Single	Power	LWA	dBa@7m	Engine Make	RPM	Engine Ty	Cooling	el Tank	age Rur Load (F	Starting System	ma	chine o (mm)	nıy	ry Weight (No Fuel)	3ph (	400V)	1ph (2	230 <b>V</b> )	1ph (	110V)
	kVA	kW	2	dBa	Ē		ᇤ		Fuel	Average @75%Loa	Star	L	w	Н	ے ا	32A	16A	32A	16A	32A	16A
MG 5000 RT	5	4	96	71	Honda	3000	GX270	Air	19	11.5	Recoil	800	520	556	66kg	-	-	-	_	1	2
MG 6500 RT	6.5	5.2	96	71	Honda	3000	GX390	Air	19	8	Recoil	800	520	556	66kg	-	-	-	-	1	2
MG 4000 SD-RT	4	3.2	95	70	Kohler/ Lombardini	3000	15LD350	Air	13	13	Recoil	765	525	590	71kg	-	-	-	-	1	2
MG 4000 SD/ES-RT	4	3.2	95	70	Lombardini	3000	15LD350	Air	13	13	Electric	765	525	590	79kg	-	-	-	-	1	2

# Site Distribution Boxes – C/E

When looking for a robust, reliable, good quality generator site electrical distribution box – suitable for most construction or event site applications – look no further than our MHM Distrobox C/E range.

MUM DISTRO BO









MHM-DISTROBOX 3-C/E

#### **Features**

Simple plug & play connectivity

Heavy duty, hard and durable IP rated thermoplastic polyurethane box

Carry handles, interlockable and stackable design

Full protection on the inlet and all outlet sockets

Neon light indicators on all inlets and outlets

#### Benefits

Easy to manage for most construction or event site applications

Shock, weather proof, lightweight and long lasting

Perfect for safe transportation and storage

Reduces risk of overloading or overheating and ensures safe operation

For quick, simple and easy trouble-shooting on site



# Specification

		Protection				ns –		li	nput plu	g	Outpu	ıt socket	configu	ration
Model	3nh /400m) lnnut	3ph (400v) Output	1ph (230V) Output		hine (mm)	only )	Weight	3	ph (400V	<b>'</b> )	3ph (4	400V)	1ph (	230V)
	3ph (400v) Input	Spii (400V) Output	ipii (230v) output	L	W	Н	>	125A	63A	32A	63A	32A	32A	16A
MHM-Distrobox 1-C/E	Protected by C-rated 32A 4 pole MCB	Outlet protected by an individual C-rated 4 pole MCB	All outlets protected by 2 pole 30mA C-rated RCBOs	560	350	340	6kg	-	-	1	-	1	3	3
MHM-Distrobox 2-C/E	Protected by C-rated 63A 4 pole MCB	All outlets protected by individual 100mA RCD & C-rated 4 pole MCB	All outlets protected by individual 2 pole 30mA C-rated RCBOs	600	400	540	12kg	-	1	-	1	1	6	3
MHM-Distrobox 3-C/E	Protected by C-rated 125A 4 pole MCB	All outlets protected by individual 100mA RCD & C-rated 4 pole MCB	All outlets protected by individual 2 pole 30mA C-rated RCBOs	600	400	670	24kg	1	_	_	1	2	12	6

differ in appearance and specification.

# Site Distribution Boxes – W

When looking for a robust, reliable, good quality generator site electrical distribution box-suitable for most welfare cabin set up applications – look no further than our MHM Distrobox W range.







MHM-DISTROBOX 1-W



MHM-DISTROBOX 2-W



MHM-DISTROBOX 3-W

#### **Features**

Simple plug & play connectivity

Heavy duty, hard and durable IP rated thermoplastic polyurethane box

Carry handles, interlockable and stackable

Full protection on the inlet and all outlet sockets

Neon light power indicators on all inlets and outlets

#### Benefits

Easy to manage for most site cabin set up applications

Shock, weather proof, lightweight and long lasting

Perfect for safe transportation and storage

Reduces risk of overloading or overheating and ensures safe operation

For quick, simple and easy trouble-shooting on site



		Protection				ns –		h	nput plu	g	Outpu	ıt socket	configu	ration
Model	3mh (400m) lmmut	2mb (400m) Output	1mb (220V) Queens		hine (mm)		Weight	3	ph (400V	')	3ph (4	400V)	1ph (	230V)
	3ph (400v) Input	3ph (400v) Output	1ph (230V) Output	L	W	Н	>	125A	63A	32A	63A	32A	63A	32A
MHM-Distrobox 1-W	Protected by C-rated 32A 4 pole MCB	Outlet protected by an individual C-rated 4 pole MCB	All outlets protected by 2 pole 30mA C-rated RCBOs	650	350	340	6kg	-	-	1	-	1	-	6
MHM-Distrobox 2-W	Protected by C-rated 63A 4 pole MCB	All outlets protected by individual 100mA RCD & C-rated 4 pole MCB	All outlets protected by individual 2 pole 30mA C-rated RCBOs	600	400	540	12kg	-	1	-	1	1	3	6
MHM-Distrobox 3-W	Protected by C-rated 125A 4 pole MCB	All outlets protected by individual 100mA RCD & C-rated 4 pole MCB	All outlets protected by individual 2 pole 30mA C-rated RCBOs	780	400	670	25kg	1	_	-	1	2	6	12

Specification

#### Designed in the UK Built in Italy

# Site Transformers



When looking for a robust, reliable, good quality generator site transformer, look no further than our MHM Distrobox range – ideal for use on construction and event sites.





MHM-3kVA Transformer 3kVA Site Transformer

MHM-3.3kVA Transformer 3.3kVA Site Transformer





MHM-5kVA Transformer 5kVA Site Transformer

MHM-10kVA Transformer 10kVA Site Transformer

#### **Features**

Simple plug & play connectivity

Heavy duty, hard and durable IP rated box

Carry handles

Cut-out protection

Manufactured to BS Standards

#### Benefits

Easy to manage for any rental application

Shock, weather proof and long lasting

For easy handling

Reduces risk of overloading or overheating and ensures safe operation

Safe for UK sites

pecification

	_	<u>б</u>	sno	g	(Hz)	lool W)	_	Dim	ens	ions		Input	Plug	c/w 2	m Ca	ble	0	utpu	t Soci	cets			Outpu	t Hard	Wire	Term	inals	
Model	Powe	Rating	Continu	Rating	quency	kimum 1 attage (	Protection	– b	ox o (mm	nly	Weight	3ph (400V)	1µ (23		1p (11	oh OV)	3ph (400V)		oh 0V)		oh OV)	(	3ph (400V)			oh 0V)		oh OV)
	kVA	kW	kVA	kW	Fre	Ma		L	W	Н		32A	32A	16A	32A	16A	32A	32A	16A	32A	16A	125A	63A	32A	63A	32A	32A	16A
MHM-3kVA Transformer	3	2.4	1.5	1.2	50	1500	10A	190	240	260	17kg	-	-	1	-	-	-	-	_	-	2	-	-	-	_	-	-	-
MHM-3.3kVA Transformer	3.3	2.6	1.65	1.3	50	1650	10A	190	240	260	18.5kg	-	-	1	-	-	-	-	-	1	1	-	-	-	-	-	-	-
MHM-5kVA Transformer	5	4	2.7	2.2	50	2700	15A	315	355	275	36kg	-	-	1	-	1	-	-	_	1	2	-	-	-	_	_	1	-
MHM-10kVA Transformer	10	8	5	4	50	5000	8 x MCBs	500	430	440	85kg	-	-	1	-	-	-	-	_	2	4	-	-	-	-	-	2	-

# Fly Leads



When looking for a robust, reliable, good quality stepdown fly lead, look no further than our MHM Fly Lead range.



MHM-Fly Lead - 16A 16A 1ph (230V) site electrical stepdown fly lead to 12 x 13A domestic household sockets



MHM-Fly Lead - 32A 32A 1ph (230V) site electrical stepdown fly lead to 12 x 13A domestic household sockets

#### **Features**

Simple plug & play connectivity

Heavy duty, hard and durable IP rated box Carry handle and lightweight

Linkable design

Neon light power indicator

#### Benefits

Easy to manage for any rental application

Shock, weather proof and long lasting

Perfect for easy handling and storage

Link a quantity in series

For quick, simple and easy trouble-shooting on site

#### Other Fly Leads available – please contact for details

**125A to 63A 3ph-400V** 125A 3ph (400v) plug to 63A 3ph (400v) socket step-down 1m fly lead

**63A to 32A 3ph-400V** 63A 3ph (400v) plug to 32A 3ph (400v) socket sten-down 1m fly lead

**32A to 16A 1ph-230V** 32A 1ph (230v) plug to 16A 1ph (230v) socket step-down 1m fly lead

**32A to 16A 1ph-110V** 32A 1ph (110v) plug to 16A 1ph (110v) socket step-down 1m fly lead

**Fly Lead - 16A – 4 x 13A** 16A 1ph (230v) site electrical step-down fly lead to 4 x13A domestic household sockets

**Fly Lead - 16A – 2 x 13A** 16A 1ph (230v) site electrical step-down fly lead to 2 x13A domestic household sockets

**Fly Lead - 16A – 1 x 13A** 16A 1ph (230v) site electrical step-down fly lead to 1 x13A domestic household sockets


						li	nput Plug	(1m Lead	d)				Output	Sockets		
Model	Dimen	sions – b (mm)	ox only	Weight	3ph (400V)		1ph (230V)			oh OV)	3ph (400V)		1ph (230V)		1µ (11	oh OV)
		W	Н		32A	32A	16A	13A	32A	16A	32A	32A	16A	13A	32A	16A
MHM-Fly Lead - 16A	455	160	100	5kg	-	-	1	-	-	-	-	-	1	12	-	-
MHM-Fly Lead - 32A	455	160	100	5kg	-	1	-	-	-	-	-	1	-	12	-	-

#### Designed in the UK Built in Italy

# Load Banks/ Testers



When looking for an essential piece of generator test equipment, designed to offer portable, easy, simple and efficient voltage, frequency and amperage load testing of a generator, look no further than our MHM Load Tester/ Bank range



#### **Features**

Tests loads up to 125kVA/100kW in 400V (3ph) and 230/110V (1ph)

**IMPORTANT NOTE:** 

Tester / Load Banks display voltage (v), frequency (Hz) & amperage (A) under both load and no-load conditions

Portable units, complete with handles

Plug and play connectivity

#### Benefits

Ideal to load and test a fleet of generators

Allows test engineer to ensure correct setting of generator


Ideal for workshop or mobile engineer

Load Tester & Banks come complete with generator to load bank test leads

# Specification

	Th:	ree	9		Phas wer	e		ensio			Sc	ocket con	figuratio	n		Test leads configu	ration		
Model	Pov (40	ver	23	0V	11	0 <b>V</b>		hine ( (mm)		Weight	3ph (400V)	1ph (2	23 <b>0V</b> )	1ph (110V)	3ph (400V)	1ph (230V)	)	1ph (	110V)
	kVA		kVA	kW	kVA	kW	L				63A	63A	16A	16A	63A	63A	32A	32A	16A
MHM Load Tester 1	N/A	N/A	6	4.8	6	4.8	280	260	320	3.5kg	-	-	2 x Socket	2 x Socket	-	-	1 x Plug	-	1 x Plug
MHM Load Bank 2	N/A	N/A	7.5	6	7.5	6	495	220	550	12kg	-	-	-	-	-	-	1 x Plug	1 x Plug	-
MHM Load Bank 3	38	30	19	15	N/A	N/A	840	400	560	30kg	1 x Plug	1 x Plug	-	-	1 x Plug + 1 x Socket	1 x Plug + 1 x Socket	-	1	2
MHM Load Bank 4	125	100	35	28	9	7	1040	670	940	123kg	Hardwire	Hard	wire	Hardwire	-	_	_	_	-

differ in appearance and specification.



# Fuel Bowsers/ Tanks

## FLUID STORAGE

When looking for a robust, reliable, good quality transportable fluid storage tank or transportable & portable IBC fuel container suitable for generators & fuel usage on site, look no further than our MHM Fluid Storage range.





Optional extras

Road-tow Kit

Hand Pump, Hose & Nozzle

12V/24V Pump, Hose & Nozzle

Battery Kit 230V Pump, Hose & Nozzle

110V Pump, Hose & Nozzle

Petrol Pump

Generator Connect Kit Heater Connect Kit

Fuel Buddy 950 950L Transportable Fuel Storage Tank







Road-tow Kit Hand Pump, Hose & Nozzle

12V/24V Pump, Hose & Nozzle Battery Kit

230V Pump, Hose & Nozzle 110V Pump, Hose & Nozzle

Petrol Pump Generator Connect Kit

Pictured with 230V pump

STACKABLE

DESIGN

Optional extras Hand Pump, Hose & Nozzle

12V/24V Pump, Hose & Nozzle Battery Kit

230V Pump, Hose & Nozzle 110V Pump, Hose & Nozzle

Petrol Pump Generator Connect Kit

Heater Connect Kit

Fuel Buddy 2000 2000L Transportable Fuel Storage Tank

Fuel Buddy 3000 3000L Transportable Fuel Storage Tank

**FULLY** 

BUNDED

#### **Features**

105, 950, 2000 and 3000 litre options available

Fully bunded base (110%)

Stackable design\*

Lockable access/ storage hatch

Flexible connectivity\*

Fork pockets + lifting eyes

Protective galvanised framework & durable powder coated paint finish\*/ Durable powder coated paint finish<sup>†</sup>

Sized to transport across a truck bed & stackable for container handling\*

Small & portable wheelie-bin style design complete with handle + 2 x wheels

#### Benefits

Can be transported full of diesel

Stack 2 high full or 3 empty for improved storage

Storage available for pump kit (electric/hand) and generator or heater connection kit Able to supply up to 2 generators or heaters & refuel plant machinery at the same time

Simple & easy manoeuvrability when full or empty


Robust, long lasting & ready for work in any environment

Simple, effective & economical design to easily move via road transport & shipping

Perfect for restricted access areas, such as doorways & lifts

					Di	mensio	ns – ma	chine only	(mm)	Dime	ensions	– with	road-tow k	cit (mm)
Model	Capacity (full)	Design Approval	Bund Material (thickness)	Inner Tank (thickness)	L	W	Н	Dry Weight (No Fuel)	Wet Weight (Fuel Full)	ι	W	Н	Weight (Without Fuel)	Weight (Full of Fuel)
Fuel Caddi-105	105 L	ADR IBC Type 31A	2.2mm	4.5mm (Polythene)	605	510	1000	57kg	152kg	N/A	N/A	N/A	N/A	N/A
Fuel Buddy 950	950 L	ADR IBC Type 31A	3mm	3mm	1445	1190	1340	510kg	1510kg	TBA	TBA	TBA	TBA	TBA
Fuel Buddy 2000	2000 L	ADR IBC Type 31A	3mm	3mm	2560	1200	1340	776kg	2776kg	TBA	TBA	TBA	TBA	TBA
Fuel Buddy 3000	3000 L	ADR IBC Type 31A	3mm	3mm	2430	1695	1340	934kg	3934kg	N/A	N/A	N/A	N/A	N/A





# Pumps & Accessories MINIFLUID STORAGE



When looking for robust, reliable, good quality fluid storage accessories, look no further than our MHM Fluid Storage Accessories range.



Model	Description
FC- M/Pump Kit	Manual pump kit, c/w hand pump, 4m dispensing hose & manual nozzle
FB-M-Pump Kit	Manual pump kit, c/w hand pump, 4m dispensing hose & manual nozzle
12V/24V-E/Pump Kit 1	12V Electric Pump Kit, c/w 4m dispensing hose, flow meter & auto nozzle (56 LPM)
12V/24V-E/Pump Kit 2	12V Electric Pump Kit, c/w 4m dispensing hose, flow meter & auto nozzle (70 LPM)
12V Battery Kit	12V battery, support plate & battery clamp to suit 12V/24V E/Pump Kit 1 & 2
12V Battery	12V battery to suit 12V/24V E/Pump Kit 1 & 2
12V Battery Plate	12v battery support plate & battery clamp to suit 12v/24v E/Pump Kit 1 & 2 (12V battery not included)
230V-E/Pump Kit	230V Electric Pump Kit, c/w 4m dispensing hose, flow meter & auto nozzle (56 LPM)
110V-E/Pump Kit	110V Electric Pump Kit, c/w 4m dispensing hose, flow meter & auto nozzle (56 LPM)
Petrol Driven Pump Kit	Honda petrol driven pump kit, c/w 4m dispensing hose, flow meter & auto nozzle (140lpm)
GenPack Kit 3/8	2 x 5M feed & return fuel hoses, allowing connectivity of a diesel generator to a fuel tank, c/w 3/8 quick release couplers
GenPack Kit 1/2	2 x 5M feed & return fuel hoses, allowing connectivity of a diesel generator to a fuel tank, c/w 1/2 quick release couplers
GenPack Kit 3/4	2 x 5M feed & return fuel hoses, allowing connectivity of a diesel generator to a fuel tank, c/w 3/4 quick release couplers
FC- GenPack Kit 3/8	2 x 5M feed & return fuel hoses, allowing connectivity of a diesel generator to a fuel caddi, c/w 3/8 quick release couplers
FC- Heater Kit 3/8	1 x 5M feed only fuel hose, allowing connectivity of a diesel heater to a fuel caddi, c/w 3/8 quick release couplers
Heater Kit 3/8	1 x 5M feed only fuel hose, allowing connectivity of a diesel heater to a fuel tank, c/w 3/8 quick release couplers
Heater kit 1/2	1 x 5M feed only fuel hose, allowing connectivity of a diesel heater to a fuel tank, c/w 1/2 quick release couplers
Heater Kit 3/4	1 x 5M feed only fuel hose, allowing connectivity of a diesel heater to a fuel tank, c/w 3/4 quick release couplers
WPF-68	10 Micron Particle and Water Filter – Max 'Water Trap Filter' ( 68 LPM)
WPF-110	10 Micron Particle and Water Filter – Max 'Water Trap Filter' ( 110 LPM)

**Key:** FC = Fuel Caddi; FB = Fuel Buddy

Sales leaflets

containing full product specification

available on request.



#### Designedigmetabilitythe

# ighting Towers //



When looking for portable, easy to manage solar lighting towers, look no further than our MHM Lightower lighting towers.

Our Ready to Rent specification is designed to suit the various requirements of the UK hire industry



#### **Features**

2 x 25W LED lighting head complete with full automatic PIR motion sensor

An MHM Dusk'til Dawn Auto on/off sensor

5.5m vertical stainless steel manual mast

High efficiency solar panel

Front, side and rear fork pockets

#### Benefits

Light will automatically brighten and dim as activity is near or far, saving power

Light will automatically turn on/ off as per sunset and sunrise when in Auto mode only

For quick and simple erection

Providing power in all season UK weather conditions

For extra safe on-site lifting



#### **Features**

6 x 70W LED fully adjustable swivel, tilt & dimmable lighting head (230V or 110V power required)

4.5m vertical aluminium manual mast

Can be powered from either a small generator "from 1kVA", a rechargeable battery pack or mains power

3 x foldable stabiliser legs

2 x solid roller bearing wheels Very compact when stowed

## Benefits

Illuminates 2,800m2 @5 lux

For quick, easy and simple erection

Multiple power options allowing 100% flexibility on site

Total stability for both indoor and outdoor use

For easy portability and set up For ease of storage & transport

	pe		d area m²)	Battery (1 x Full	Runtime Charge)		Battery le	vind (m/h)		Dim	ensio	ons (ı	nm)		t	Soc	ket con	figurat	tion
Model	Masttype	Lamps	Illuminated area @ 5 lux (m²)	Max. Light	Min. Light	Batteries	S S	rtified ۱ اbility (k	C	lose	d		Open		Weight	1p (23	oh 0V)	1p (110	
				(Bright)	(Dim)		Expect	Cer stab	L	W	Н	L	W	Н		32A	16A	32A	16A
X-Street Solar (LED-2)	Manual	2 x 25W LED c/w PIR Motion Sensor	400	11.5 Hours	46 Hours	1 x 656 Wh Lithium	2000	110	1500	600	2360	1500	600	5500	400kg	-	-	-	-
Baselight (LED-6)	Manual	6 x 70W LED	2,800	-	-	-	-	110	1200	300	300	2200	2200	4500	35kg	-	1	-	1

\*Baselight (LED-6) is dual voltage (230V/110V) so either input plug can be fitted



#### Designed in the UK Built in Italy

# Lighting Towers //



When looking for a portable, easy to manage and highly versatile lighting solution, look no further than our MHM Lightower lighting towers.

Our Ready to Rent specification is designed to suit the various requirements of the UK hire industry





#### **Features**

4 x 200W LED 360° swivel & tilt lighting head (230V or 110V power required)

4m vertical stainless steel manual mast

Base is suitable for most brands of petrol or diesel generators from 2 - 6.5kVA

Rig base can be used as a stand-alone lighting tower, powered either from a separate generator or from the mains

Front, side & rear fork pockets Complete on trolley kit, folding handles + 2x fully adjustable stabiliser legs

Sales leaflets

containing full

product specification

available on request.

#### Benefits

Illuminates 2,800m<sup>2</sup> @ 5 lux

For quick and simple erection

Massive flexibility to utilise your existing generator fleet to offer an instant lighting tower in under 10 minutes

A multi-purpose rental asset, suitable for a variety of applications

For extra-safe onsite lifting

For easy portability and set up

#### **Features**

4 x 200W LED 360° swivel & tilt lighting head (230V or 110V power required)

4m vertical stainless steel vertical

Front, side & rear fork pockets Generator can be removed in under 10 minutes

Complete on trolley kit, folding handles + 2x fully adjustable stabiliser legs

#### Benefits

Illuminates 2,800m<sup>2</sup> @ 5 lux

For quick and simple erection

For easy lifting on site

Allowing the use of either the lighting rig or generator separately

For easy portability and set up

GENERATOR

3kVA (230V/110V) AC Generator Power

Mecce Alte alternator

Honda petrol engine

Plenty of power to run the lighting head

Heavy duty and proven reliability Power, reliability & robust strength

			area 1 <sup>2</sup> )		igle Pov		se	Nois Leve	اله	e .			(1	@75% (Hours)	Pu				Din	nens	ions	(mm)		Ligh Inp			erato nfigu		
Baby-Lite (LED-4) Model	Mast type	Lamps	Illuminated a @ 5 lux (m²	23	ov	110	v	۸a	@ <b>7m</b>	Engine Make	<b>Engine Type</b>	Cooling	Fuel Tank (	rage Runtime – All Lights On	Certified wind stability			oase plate generator		st		perating mod ndles folded sers down & r		1ph (230V)	1ph (110V)	10h	(230V)	1ph	(V0TT)
	_		mn    @	cVa	ΚN	c/a	×	= :	dBa	둅	<i>a</i>		큔	Averag	e l	L	w	Max. Load		w	н		ight	16A	16A	32A	16A	32A	16A
								4						73				Weight				<b>Dry</b> (No Fuel)	Wet (Fuel Full)	<u> </u>		,		(4)	
Rig Only	Manual	4 x 200W LED	2,800	N/A	N/A	N/A	N/A I	N/A N	I/A N	N/A	N/A	N/A	N/A	N/A	110kph / 70mph	1080	590	275kg	1870	865	4000	210kg	N/A	1	1	N/A	N/A	N/A	N/A
c/w 3kVA Petrol Generator	Manual	4 x 200W LED	2,800	3	2.4	3	2.4	96	71 H	onda	GX160	Air	3.6	3.6	110kph / 70mph	1080	590	275kg	1870	865	4000	247kg	251kg	1	1	-	1	-	1

\*Baby-Lite (LED-4) is dual voltage (230V/110V) so either input plug can be fitted.

# Lighting Towers //

LIGHTOWER LIGHTOWER

When looking for a portable, easy to manage and highly versatile lighting solution, look no further than our MHM Lightower lighting towers.

Our Ready to Rent specification is designed to suit the various requirements of the UK hire industry





**Features** 

4 x 200W LED 360° swivel & tilt lighting Illuminat head (230V or 110V power required) @ 5 lux

4m vertical stainless steel vertical mast

Front, side & rear fork pockets

Generator can be removed in under 10 minutes

Complete on trolley kit, folding handles + 2x fully adjustable stabiliser legs

Benefits

Illuminates 2,800m<sup>2</sup>

For quick and simple erection

For easy lifting on site

Allowing the use of either the lighting rig or generator separately

For easy portability and set up

4 x 200W LED 360° swivel & tilt lighting head (230V or 110V power required)

4m vertical stainless steel vertical mast

Front, side & rear fork pockets

Generator can be removed in under 10 minutes

Complete on trolley kit, folding handles + 2x fully adjustable stabiliser legs Illuminates 2,800m<sup>2</sup>

@ 5 lux

For quick and simple erection

For easy lifting on site

Allowing the use of either the lighting rig or generator separately

For easy portability and set up

3.5kVA (230V/110V) AC Generator Power

Mecce Alte alternator

Honda petrol engine

Plenty of power to run the lighting head Heavy duty and proven reliability

Power, reliability & robust strength

5kVA (230V/110V) AC Generator Power

Mecce Alte alternator

Honda petrol engine

Plenty of power to run the lighting head Heavy duty and proven reliability

Power, reliability & robust strength

			rea )	Sinc	jle F Ow		e No Le	ise vel		a		@75% (Hours)	stability				Di	men	sions	(mm)		Ligh Inp			erato nfigu		
Baby-Lite (LED-4) Model	Masttype	Lamps	Illuminated area @ 5 lux (m²)	230	V	110\	- P	@ <b>7m</b>	gine Make	Engine Type	Cooling Fuel Tank	untim ghts 0	d wind st			ase plate generator				perating mod indles folded d isers down & n		1ph (230V)	1ph (110V)	1ph	(230V)	1ph	(110V)
	~			_e	ዺ.	e =	5 2	dBa	ᇤ	5	1	erag d – Al	Certified			Max. Load	h stabil		We	ight	16A	16A	32A	16A	32A	16A	
				됳	됙 :	ᆁ	2					Loa	Cer		W	Weight	ļ <sup>1</sup>	W	п	<b>Dry</b> (No Fuel)	Wet (Fuel Full)	16	16	32	92	32	16
c/w 3.5kVA Petrol Generator	Manual	4 x 200W LED	2,800	3.5	2.8	3.5 2.	8 96	71	Honda	GX160	Air 3.6	3.6	110kph / 70mph	1080	590	275kg	1870	865	4000	249kg	253kg	1	1	-	2	1	1
c/w 5kVA Petrol Generator	Manual	4 x 200W LED	2,800	5	4	5 4	96	71 I	Honda	GX270	Air 6	5	110kph / 70mph	1080	590	275kg	1870	865	4000	268kg	275kg	1	1	-	2	1	1

\*Baby-Lite (LED-4) is dual voltage (230V/110V) so either input plug can be fitted.



When looking for a portable, easy to manage and highly versatile lighting solution, look no further than our MHM Lightower lighting towers.

Our Ready to Rent specification is designed to suit the various requirements of the UK hire industry





#### **Features**

#### **Features**

#### Benefits

4 x 200W LED 360° swivel & tilt lighting head (230V or 110V power required)

4m vertical stainless steel vertical mast Front, side & rear fork pockets

Generator can be removed in under

Complete on trolley kit, folding handles + 2x fully adjustable stabiliser legs

Illuminates 2,800m<sup>2</sup> @ 5 lux

For quick and simple erection

For easy lifting on site

Allowing the use of either the lighting rig or generator separately

For easy portability and set up

4 x 200W LED 360° swivel & tilt lighting head (230V or 110V power required)

4m vertical stainless steel vertical mast

Front, side & rear fork pockets

Generator can be removed in under

Complete on trolley kit, folding handles + 2x fully adjustable stabiliser legs

Illuminates 2,800m<sup>2</sup>

For quick and simple erection

For easy lifting on site

Allowing the use of either the lighting rig or generator separately

For easy portability and set up

6.5kVA (230V/110V) AC Generator Power

Sales leaflets

containing full

product specification

available on request.

Mecce Alte alternator

Honda petrol engine

Plenty of power to run the lighting head

Heavy duty and proven reliability

Power, reliability & robust strength

4kVA (230V/110V) AC Generator Power

Linz alternator

Kohler/Lombardini diesel engine

Silenced canopy

Plenty of power to run the lighting head Heavy duty and proven reliability

Electric start, power, reliability & robust strength

Reduced noise level

$\subseteq$	
_	)
$\succeq$	_
+	ر
π	3
	)
ř	
Ξ	
	)
ă	ī
$\vee$	2
$\overline{\mathcal{L}}$	<u>)                                    </u>
1	)

LIGHTING TOWER

			rea (			Pha ver		Nois Leve	H	a			@75% (Hours)	stability				Din	nens	ions	(mm)				ting ut*			erato nfigu		
aby-Lite .ED-4) Model	Mast type	Lamps	ninated a	230	0 <b>V</b>	110	V	Na @7m	<u>6</u>	Engine Type	Cooling	el Tank (	e Runtime Il Lights On	wind			ase plate generator				perating mondles folded sers down & 1		1ph	(230V)	1ph	(110V)	1gh	(230V)	1ph	(110V)
	_			kVa	ΚM	kVa	Ķ			<u></u>		Ž	Average Load – All	Certified		w	Max. Load Weight	ι	w	н		ight Wet (Fuel Full)	32A	16A	32A	16A	32A	16A	32A	16A
w 6.5kVA etrol Generator	Manual	4 x 200W LED	2,800	6.5	5.2	6.5	5.2	96 7	1 Honda	GX390	Air	6.5	4.6	110kph / 70mph	1080	590	275kg	1870	865	4000	281kg	289kg	1	1	1	1	1	2	1	2
'w 4kVA iesel Generator	Manual	4 x 200W LED	2,800	4	3.2	4	3.2	95 70	Kohler/ Lombardini	15LD350	Air	13	22	110kph / 70mph	1080	590	275kg	1870	865	4000	298kg	312kg	1	1	1	1	-	1	1	1

\*Baby-Lite (LED-4) is dual voltage (230V/110V) so either input plug can be fitted.



4m

## \_ighting Towers //

MUM LIGHTOWER

When looking for a portable, easy to manage and highly versatile lighting solution, look no further than our MHM Lightower lighting towers.

Our Ready to Rent specification is designed to suit the various requirements of the UK hire industry



## Benefits

Illuminates 2,800m<sup>2</sup>

For quick and simple erection

For easy lifting on site

rig or generator separately

For easy portability and set up

Baby-Lite (LED-4) Lighting Tower – c/w Extra Super Silent 6kVA Diesel Generator

Diesel engine: YANMAR load delivery Alternator: c/w Extra 28 sets Super Silent **6kVA Diesel** Generator Use just as light only

Generator can be removed

4 x 200W LED 360° swivel & tilt lighting

4m vertical stainless steel vertical mast

Complete on trolley kit, folding handles

Generator can be removed in under

+ 2x fully adjustable stabiliser legs

head (230V or 110V power required)

Front, side & rear fork pockets

**Features** 

Benefits

Illuminates 2,800m<sup>2</sup> @ 5 lux

For quick and simple erection

For easy lifting on site

Allowing the use of either the lighting rig or generator separately

For easy portability and set up

### **Features**

4 x 200W LED 360° swivel & tilt lighting head (230V or 110V power required)

4m vertical stainless steel vertical mast Front, side & rear fork pockets

Generator can be removed in under 10 minutes

Complete on trolley kit, folding handles + 2x fully adjustable stabiliser legs

@ 5 lux

Allowing the use of either the lighting

6kVA (230V/110V)

AC Generator Power

Linz alternator

10 minutes

Yanmar

diesel engine

Exclusive MHM engine protection shutdown system

Central lifting eye

Fully bunded base

Extra super silent canopy

Plenty of power to run the lighting head plus small tools on site

Heavy duty and proven reliability

Electric start, power, reliability & robust strength

In the case of low fuel, low oil pressure and battery charge failure

To retain all spilt fluids

Reduced noise level

6kVA (230V/110V)

AC Generator Power

Linz alternator Yanmar

diesel engine

Exclusive MHM engine protection

shutdown system

Central lifting eye Fully bunded base

Super silent canopy

Plenty of power to run the lighting head plus small tools on site

Heavy duty and proven reliability

Electric start, power, reliability & robust strength

In the case of low fuel, low oil pressure and battery charge failure

For extra safe on site lifting

To retain all spilt fluids

Reduced noise level

For extra safe on site lifting

#### Dimensions (mm) Baby-Lite (LED-4) Model Max. Load Weight c/w Super Silent 6kVA Diesel 4 x 200W 110kph 1870 865 4000 2 800 48 6 4.8 90 65 100AF Air 25 1080 590 275kg 413ka 439kg Manual Yanmar LED Generator c/w Extra Super 110kph Manua 2.800 4.8 6 4.8 84 59 L100AE Air 25 27 1080 590 275ka 1870 865 4000 442ka Yanmar 416ka Silent 6kVA 70mph

\*Baby-Lite (LED-4) is dual voltage (230V/110V) so either input plug can be fitted.

8.5m

## Lighting Towers //



When looking for advanced, industry suited, extra fuel efficient mobile lighting towers, look no further than our MHM Lightower lighting towers.

Our Ready to Rent specification is designed to suit the various requirements of the UK hire industry



### **Features**

An MHM Dusk'til Dawn Auto Start/Stop sensor

AMOS system (Automatic Mast Operating Safety system)

6 x 150W LED lighting head

8.5m vertical stainless steel electric hydraulic mast

1kVA 240v Aux Power

Linz alternator (3.5kVA)

Kubota electric start diesel engine

MHM engine protection shutdown system

Certified lifting eye + front and back fork pockets

Fully bunded base (110%)

Complete on Road-tow trailer

## Benefits

Allowing the lighting tower to start and stop from Dusk'til Dawn automatically, completely unmanned

Prevents towing of the machine when the mast is upright

Illuminates 3,800m<sup>2</sup> @5 lux

For quick and simple erection

Some extra power for onsite use

Heavy duty and proven reliability

Power, reliability & robust strength

In the case of low fuel, low oil pressure and battery charge

For flexible and extra safe onsite lifting

To retain all spilt fluids

For easy transport and onsite use

## Diesel engine: Kubata Alternator: Dusk 'til Dawn

X-Hybrid Mobile (LED-4)

Towable Mobile Hybrid Diesel Lighting Tower

## **Features**

4 x 150W LED lighting head

8.5m vertical stainless steel electric hydraulic mast

3.5kVA Linz alternator

Kubota electric start diesel engine

MHM engine protection shutdown system

16 hour run time in battery mode

Auto battery recharge from internal diesel generator

12 hour extra quick recharge system

Recharge from external power

Lights can be used in battery or diesel generator mode

Certified lifting eye + front and back fork pockets

Fully bunded base (110%)

Complete on Road-tow trailer

## Benefits

Illuminates 3,000m<sup>2</sup> @5 lux

For quick and simple erection

Heavy duty and proven reliability

Power, reliability & robust strength

In the case of low fuel, low oil pressure and battery charge failure

Allowing zero noise, silent use and zero carbon emissions

Simple unmanned onsite usage

Effortless battery management

100% flexibility for onsite use

Uninterrupted light at all times

For extra safe onsite lifting

To retain all spilt fluids

For easy transport and onsite use

Specification

	pe	Lamps	l area n²)	Ē	Th:		Si		Pha wer	se		ise vel	Make	Type	g	(T)	ntime Hours)	vind m/h)		Dim	ensi	ons (ı	mm)		Wei	ght	!	Socke	t con	figur	atior	ı
Model	Masttype		Illuminated area @5 lux (m²)	Rotation	Power (400V)		230V		110V		Lwa	dBa@7m	Engine M	Engine Ty	Cooling	Fuel Tank	rage Rui %Load(	Certified v stability (k	Closed		d	Open		1	Dry (No Fuel)	et 교	3ph (400V)		1ph (230V)			oh OV)
			ੂ≣ੰ		kVa	kW	kVa kV	kW	kVa	kW		dB.	Ξ.	ш		표	Avera @75%	stal	L	w	Н	L	W	Н	Ş	(Fuel	32A	16A	32A	16A	32A	16A
X-Eco (LED-6)	Electric	6 x 150W LED	3,800	360°	N/A	N/A	3.5	2.8	N/A	N/A	89	64	Kubota	Z482	Water	110	220	110	2540	1380	2310	2540	1550	8500	890kg	TBA	-	-	-	1	-	-
X-Hybrid Mobile (LED-4)	Electric	4 x 150W LED	3,000	360°	N/A	N/A	3.5	2.8	N/A	N/A	Generator Battery	Generator Battery	Kubota	Z482	Water	220	440	110	2900	1400	2500	2900	2340	8500	980kg	TBA	_	-	_	1	-	-

## Designed in the UK Built in Italy

## Lighting Towers //



When looking for an advanced, industry-suited, reliable solar lighting tower, look no further than our X-Solar Hybrid (LED-4) c/w an internal back-up generator, meaning that you'll never be without light, whatever the season or weather conditions.

Our Ready to Rent specification is designed to suit the various requirements of the UK hire industry

X-Solar Hybrid (LED-4) Towable mobile solar hybrid diesel lighting tower

9m











IAM









SAVE ON MANPOWER by up to £3,640 / 104 hours peryear\*













## Features

Zero fuel usage\*

Zero CO2 emissions\*

Zero noise\*

An MHM Dusk 'Til Dawn Auto On/Off Sensor

AMOS system (Automatic Mast Operating Safety system)

4 x 100W LED lighting head

9m vertical stainless steel mast

Side fork pockets

Fully bunded base

Road towable

Benefits

 $\underline{\hbox{Improving efficiency and cost savings}}$ 

Saving the environment

No noise pollution

Light will automatically turn on/off as per sunset and sunrise – when in Auto mode only

Prevents towing of the machine when the mast is upright

Illuminates 2,400m2 @5 lux min.

For quick and simple erection

For extra safe on-site lifting

To retain all spilt fluids

For ease of transport

\* When in solar battery mode

Model	96		l area n²)	Ē	wer	_	attery	ator	<u>(</u> )	Noi	se Le	vel	Make	/pe		3	Runt	time	ed wind :y (km/h)		Dim	ensi	ons (	mm)		Wei	ight
	Masttype	Lamps	Illuminated area @ 5 lux (m²)	Rotation	Battery Power	Battery	Expected Battery Cycle	Generator (230v)		Lwa dBa@7m		a@7m	gine	Engine Type	Cooling	<b>Fuel Tank</b>	100% Engine Mode + All	100% Solar Hybrid Mode	Certified v stability (k	Closed			Open			Dry (No Fuel)	(Fuel Full)
					Ba		Ехре	kVa	kW	_	g g		ᇤ			교	Lights On (Hours)	+ All Lights On (Hours)	Ce	L	W	Н	L	W	Н	Dry (	Wet (
X-Solar	Manual	4 x 100W	2 000	2600	24DC	AGM	500	2.5	20	Battery	Battery		Vb-sts	Z482	Water	300		Unlimited (dependant	110	4100	1650	2750	4050	2200	0000	10001/2	2100kg
Hybrid (LED-4)	Manual	LED	3,000	360°	400Ah	Gel Sealed	500	3.5	2.8	Generator	Generator	64	Kubota	2482	Wa	300	600	on weather conditions)	110	4100	1000	2/30	4830	3200	9000	1890kg	2190kg

Specification

## Welders // Range 175-225A



Our 175–225A petrol and diesel welder generator range is a perfect solution for many power and welding applications whether it be on site or rental.

Standard & Super Silent Rugged & Reliable Power



Mighty Midget 2/175 2kVA 175A Petrol Welder Generator Petrol engine: HONDA Alternator: PERMANENT MAGNET TP IIIKNO



Mighty Midget 3/175 3kVA 175A Petrol Welder Generator



GW 5/200 SINCRO



GW 5/225 - PRO

## Petrol engine: HONDA. Alternator: TP IIIIXN® Optional extras Remote

## **Features**

2kVA (230V/110V) DC Aux Power (Not market standard AC voltage)\*

3-5kVA (230V/110V) Aux Power<sup>†</sup>

DC welding 40-225A

Honda petrol engine

Auto idle engine speed

Switchless AC power and DC welding<sup>‡</sup>

All low kgs

## Benefits

Will run some grinders plus various rotary tools only

Plenty of power to run a variety of tools on site

Good welding power

Featuring low oil level shutdown

Reduces fuel consumption and noise level

Can be used as a welder, generator or both simultaneously

Extremely light weight and portable

# Specification

40

	Phase					Single Phase Power					Type			Rods	3	je Runtime .oad (Hours)	System	Dimensions – machine only			(No Fuel)	So	Socket configuration				on
Model	Three		23	230V		ov	LWA dBa@7m		Engine make	RPM	Engine Ty	Cooling	Welding - amps DC	Welding – mm	Fuel Tank	Average Run @75% Load (H	ting	(mm)		•	Weight (N	3p (40		1p (230		1p (110	h DV)
	kVA	kW	kVA	kW	kVA	kW	_	dBa			<u></u>			Мах	Œ	Avel @759	Star	L	w	н	DryM	63A	32A	32A	16A	32A	16A
Mighty Midget 2/175	N/A	N/A	2 (DC)	1.6 (DC)	2 (DC)	1.6 (DC)	96	71	Honda	4000	GX 200	Air	40-175	4	3.8	3.1	Recoil	620	365	405	34kg	-	-	-	1	-	2
Mighty Midget 3/175	N/A	N/A	3	2.4	3	2.4	96	71	Honda	3000	GX 200	Air	40-175	4	3.8	3.1	Recoil	560	440	420	45kg	-	-	-	1	-	1
GW 5/200 SINCRO	N/A	N/A	5	4	3	2.4	96	71	Honda	3000	GX 390	Air	200	5	6.5	3.5	Recoil	845	530	560	88kg	-	-	-	1	-	1
GW 5/225 - PRO	N/A	N/A	5	4	3	2.4	96	71	Honda	3000	GX 390	Air	40-225	5	6.5	3.5	Recoil	800	485	500	123kg	-	-	1	-	1	-

## Welders // Range 175-225A

Ready to Rent Petrol & Diesel //



Our 175–225A petrol and diesel welder generator range is a perfect solution for many power and welding applications whether it be on site or rental.

Standard & Super Silent Rugged & Reliable Power



GW 5/225 PRO RT Railtrack Approved



UG Welder 3/190 3kVA 190A Diesel Welder Generator





Mighty Midget 3/200 L-RS







Mighty Midget 3/200 L-ES

## Diesel engine: **KOHLER** Alternator: PERMANENT MAGNET Electric

## **Features**

3-5kVA (230V/110V) Aux Power

DC welding 40-225A

Honda petrol engine/

Kohler/Lombardini diesel engine

Complete with trolley kit

Switchless AC power and DC welding\*

All low kgs

Railtrack approved<sup>†</sup>

London Underground approved<sup>‡</sup>

## Benefits

Plenty of power to run a variety of tools on site

Good welding power

Featuring low oil level shutdown/

Electric start, proven reliability, robust strength and world class performance

Nice and easy manoeuvrability

Can be used as a welder, generator or both simultaneously

Extremely light weight and portable

For easy rental and ready for any small welding job

Ready for work

	Phas Nod			Single Phase Power			No Le			n Type			J C J Rods		(1)	time lours)		Dimensions –			o Fuel)	Socket		t configui		ıration	
Model	Three Power		230V		110V		WA		Engine make	RPM	Engine Ty	Cooling	Welding - amps DC Welding		Fuel Tank	Average Runtime @75% Load (Hours)	Starting Sys	machine only (mm)			<b>Dry Weight</b> (No	3ph (400V)		1ph (230V)		1ph (110V)	
	kVA	kW	kVA	kW	kvA	kW	_	dBa@7m					·	Мах	<u> </u>	Ave @75	Sta	L	w	н	Dry W	63A	32A	32A	16A	32A	16A
GW 5/225 PRO RT	N/A	N/A	N/A	N/A	5	4	96	71	Honda	3000	GX 390	Air	40-225	5	6.5	3.5	Recoil	800	485	500	123kg	-	-	-	-	1	1
UG Welder 3/190	N/A	N/A	N/A	N/A	3	2.4	99	74	Kohler/ Lombardini	3600	15LD350	Air	40-190	4	4.3	4.3	Recoil	990	600	660	64kg	-	-	-	-	-	2
Mighty Midget 3/200 L-RS	N/A	N/A	3	2.4	3	2.4	99	74	Kohler/ Lombardini	3600	15LD350	Air	40-200	4	4.3	4.3	Recoil	990	600	660	64kg	-	-	-	1	-	1
Mighty Midget 3/200 L-ES	N/A	N/A	3	2.4	3	2.4	99	74	Kohler/ Lombardini	3600	15LD350	Air	40-200	4	4.3	4.3	Electric	990	600	660	71kg	-	-	-	1	-	1

We don't sell used equipment...

# We sell *quality* used equipment





## **Buy used with confidence**

If you're in the market for quality used equipment then look no further than MHM. We keep an exhaustive, endless list of generators, fluid storage, lighting towers, engine driven welders and associated equipment ready to ship anywhere in the UK, Europe or Worldwide.

All pre-owned machinery is carefully selected before we advertise it for sale.

The majority of our used equipment is ex-rental machinery. Some have been owned and managed by our rental team, or trade-ins from clients that have recently purchased new MHM machines. Many of the items listed will range from an ex demonstration machine to a maximum of five years old and will undergo an intensive 99 point service inspection by our trained engineers before they are delivered.

The service inspection covers the entire machine including the engine; electrics, bodywork and the tow trailer (if applicable).

Only when we are entirely satisfied that the equipment is ready for a new application will it be listed.

We have dedicated social media pages solely for displaying our used equipment.

Remember to like us, follow us and share us!





Visit our eBay page to view the current selection of quality used machines









Mobile & Static //

## **ANTI-VANDAL WELFARE ACCOMMODATION UNITS**







Committed to delivering ingenuity, quality & reliability

## INNOVATION THAT WORKS

Mobile Units have obtained type approval with VCA














technology delivers cost effective and environmentally efficient,

robust & easy to use anti-vandal, mobile and static welfare units

In conjunction with our sister company, Genguip, MHM also supply mobile & static welfare accommodation units.

These lightweight and compact units meet all HSE & CDM requirements and provide all of your on-site needs.

Whether you require mobile welfare units or more permanent welfare accommodation with office space, these Groundhog welfare units can be deployed, with the minimum of fuss, to provide your workforce with everything they require whilst saving you money on running costs.

> Easily towed and secured in less than 3 minutes

- > Spacious, well equipped canteen/ seating area
- > Warm water supplied by an on-board heating system
- > High security doors and windows
- > Meets HSE & CDM requirements

#### **Fusion** units

- > Reduced generator servicing
- > Reduced fuel usage
- > Longer generator life
- > Fewer breakdowns
- > Air blown heating system
- > Significantly reduced noise pollution
- > Warm water supplied by an on-board system

#### Fusion Pulse units



- > Solar technology with generator back up
- > Huge reductions in water & fuel usage and carbon emissions
- > Genuinely increased engine service intervals with up to 80% reductions in generator run time

## After Sales //

## Service Training, Support & Customer Care

Generators //

Lighting Towers //

Engine Driven Welders //





## We're invested in your investment

MHM understands the value and the importance of after sales customer care and support.

Whether you are a national organisation or an independent company, we pride ourselves on building close, constructive, long-term partnerships.

When choosing MHM as a supplier you can rest assured, secure in the knowledge that you have the support of a dedicated team specialising in MHM products behind you.

## The CPD Standards Office



# Detailed and focused CPD accredited Service & Maintenance Training

To ensure safe use & maintenance of MHM generators, lighting towers & engine driven welders.

To promote our committed support to our customers, we provide detailed and focused CPD accredited training for all MHM products, covering all aspects of safety, servicing and maintenance, leading to greater on-site safety for your customers and prolonged longevity for your product – saving you money.

MHM service & maintenance training is CPD accredited. At the end of each training session the participant will be given a certificate to show that they attended and successfully completed the MHM training course.

## Service & Maintenance Training includes:

- Training performed either at MHM Head Quarters or at your premises
- Standard Health & Safety information
- Operating instructions
- Maintenance & servicing
- Pre-hire checks
- Hands-on group demonstrations

## What to do next

For more information on MHM Service Training & Support, please call us on:

0808 1689099

or email sales@mhmplant.com

## MHM Custom and **Bespoke Build Service**



MHM offer a **custom** & **bespoke build service** and have developed a number of bespoke products for **specialist applications** over the years. Products built to date include:



Mobile diesel heaters complete with on board generator and base fuel tanks



Diesel Hydraulic Power Pack



Hybrid battery technology diesel generators and stand-alone battery packs





Generators & engine driven welders to suit London Underground specific specification requirements



Stainless steel constructed generators and engine driven welders



Mobile Vacuum





Mobile and static tower for CCTV applications



Site Storage boxes

MHM are happy to quote the **design** and **manufacture** of **any product** in **any quantity** with following technical characteristics:



Metal construction



Plastic construction



Hydraulics working / components



Electrical working / components



Mechanical working / components



Water pump working / components



Petrol, gas or diesel engine



Hybrid battery technology, battery power only or combined with engine power



Various fixed or adjustable static and mobile masts / towers



Towable options



Static or mobile cabins

can accommodate your custom build requirements.

## How to proceed in 5 easy steps:



Contact MHM with your idea



MHM will discuss and note:

- Technical brief
- Approximate quantity required
- Target price



MHM will provide an offer along with some visuals of the prototype



Providing all is agreed MHM will build the first prototype for testing



Providing product has been finalised, tested and agreed, small and mass production available



If you are unsure and need any help, please don't hesitate to call MHM on 0808 1689099.

## Your MHM Contacts // MHM



## The Preferred supplier



Josh Llewellyn Sales – International Email: sales@mhmplant.com Mobile: +44 7807 275085 (24/7 - 365)



Mat Llewellyn Sales – UK & Ireland Email: sales@mhmplant.com Mobile: +44 7807 275090 (24/7 - 365)



Brad Ireland Sales Manager – UK & Ireland Fluid Storage Specialist Email: sales@mhmplant.com Mobile: +44 7807 275086 (24/7 - 365)



Rob Pullen **Operations Director** Email: rob@mhmplant.com Mobile: +44 7807 275 089 (24/7 - 365)



Wendy Parker Finance & Business Director Email: wendy@mhmplant.com Tel: +44 808 1689099 (Opt. 6)




Bethan Jones Hire Desk & Office Manager +44 (0)808 1689099 (Opt. 2) rehire@mhmplant.com



Jodie Price Hire Desk Executive +44 (0)808 1689099 (Opt. 2) rehire@mhmplant.com



Megan Rand Sales & Marketing Executive +44 (0)808 1689099 (Opt. 3) sales@mhmplant.com / marketing@mhmplant.com



**Anthony Morris** Sales & Hire Executive **Used Equipment Specialist** +44 (0)808 1689099 (Opt. 3) Mob: +44 7494 665 917 sales@mhmplant.com



Lee Jones Service & Parts Manager +44 (0)808 1689099 (Opt. 4) Mob: +44 7961 056 211 lee@mhmplant.com



Steve Jones Workshop Manager +44 (0)808 1689099 (Opt. 5) Mob: +44 7590 410 315 (24/7 - 365)service@mhmplant.com

Email is great, however it's better to talk. Should your enquiry be urgent please always ensure to contact on the telephone.





















Serving the **Hire Industry** and the **Hire Industry** only

#### **Rehire Desk**

0808 168 9099 (Opt. 2) rehire@mhmplant.com

#### **Sales Team**

0808 168 9099 (Opt. 3)

#### **Parts Desk**

0808 168 9099 (Opt. 4) parts@mhmplant.com

#### **Service Team**

0808 168 9099 (Opt. 5) service@mhmplant.com

#### **Accounts Desk**

0808 168 9099 (Opt. 6) accounts@mhmplant.com

Talk to us on WhatsApp +44 (0)1639 777012



## Our locations

#### 1. MHM West (Headquarters)

Unit 3, Aberafan Road, Baglan Industrial Park, Port Talbot, SA12 7DJ T: +44 (0)808 168 9099

#### 2. MHM South

**COMING SOON** T: +44 (0)808 168 9099

#### 3. MHM North

13 Palacecraig St, Coatbridge, ML5 4SB T:+44 (0)808 168 9099











